Houston Pilots Forecast Package

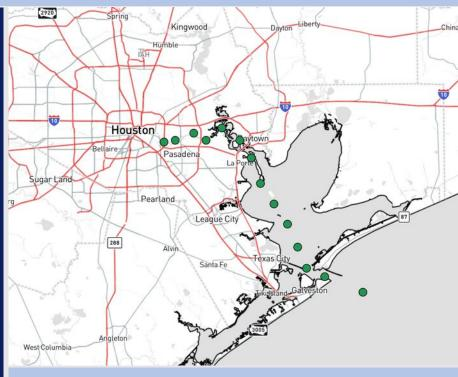
Updated: 11:05 PM CT

Thursday, June 5, 2025

Forecaster: Jakeb Wagner

Weather Headlines

- ➤ Wave heights at the Boarding Station are expected to increase to 3 4' SAT AM through SUN.
- Isolated showers will be possible from 12PM to 6 PM for ALL stations today.
- ➤ Non-thunderstorm wind gusts of 20 25 kts will be possible for ALL stations throughout the day on Saturday.



Current Radar: 11:05 PM CT



As always, please do not hesitate to reach out to us with any forecast questions at (317)-560-8122. Press 1 for forecast questions.

You can also access real-time forecast updates and 24/7 meteorological chat assistance on your Clarity app. Click here for login assistance.

Houston Pilots Visibility Chart (miles)





Forecast Confidence

Above Normal

Below Normal

	1 am 2 am 3 am 4 ge 10 10 10 10 10 10 10 10 10 10 10 10 10			Horman																				
Visibility				Fri 4 am	Fri 5 am	Fri 6 am	Fri 7 am	Fri 8 am	Fri 9 am	Fri 10 am	Fri 11 am	Fri 12 pm	Fri 1 pm	Fri 2 pm	Fri 3 pm	Fri 4 pm	Fri 5 pm	Fri 6 pm	Fri 7 pm	Fri 8 pm	Fri 9 pm	Fri 10 pm	Fri 11 pm	Sat 12 am
Houston Pilots N - 610 Bridge	10	10	10	10	10	10	10	7.9	10	10	10	10	10	10	10	10	10	10	10	10	10	10	10	10
Houston Pilots M - Kinder 1	10	10	10	10	10	10	10	7.9	10	10	10	10	10	10	10	10	10	10	10	10	10	10	10	10
Houston Pilots L - Greens Bayou	10	10	10	10	10	10	10	7.9	10	10	10	10	10	10	10	10	10	10	10	10	10	10	10	10
Houston Pilots K - Shell Crude	10	10	10	10	10	10	10	9	10	10	10	10	10	10	10	10	10	10	10	10	10	10	10	10
Houston Pilots J - Lynchburg Ferries	10	10	10	10	10	10	10	7.9	10	10	10	10	10	10	10	10	10	10	10	10	10	10	10	10
Houston Pilots I - Exxon 3	10	10	10	10	10	10	10	9	10	10	10	10	10	10	10	10	10	10	10	10	10	10	10	10
Houston Pilots H - Morgans Point	10	10	10	10	10	10	10	9	10	10	10	10	10	10	10	10	10	10	10	10	10	10	10	10
Houston Pilots G - 75/76	10	10	10	10	10	10	10	10	10	10	10	10	10	10	10	10	10	10	10	10	10	10	10	10
Houston Pilots F - 63/64	10	10	10	10	10	10	10	10	10	10	10	10	10	10	10	10	10	10	10	10	10	10	10	10
Houston Pilots E - 51/52	10	10	10	10	10	10	10	10	10	10	10	10	10	10	10	10	10	10	10	10	10	10	10	10
Houston Pilots D - 37/38	10	10	10	10	10	10	10	10	10	10	10	10	10	10	10	10	10	10	10	10	10	10	10	10
Houston Pilots C - 25/26	10	10	10	10	10	10	10	10	10	10	10	10	10	10	10	10	10	10	10	10	10	10	10	10
Houston Pilots B - 11/12	10	10	10	10	10	10	10	10	10	10	10	10	10	10	10	10	10	10	10	10	10	10	10	10
Houston Pilots A - 1 & 2 Bravo	10	10	10	10	10	10	10	10	10	10	10	10	10	10	10	10	9	9	10	10	9	10	10	10


NOTE: This is automated data that may/may not agree with the official BAM thinking that's found on the daily slides or special visibility report slides. This data should be used as a guide only

Houston Pilots Wind Chart





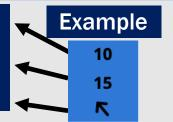
Forecast Confidence



Sustained Wind 10 Knots

Gusts 15 Knots

Wind from the SE



Wind	Fri	Fri	Fri	Fri	Fri	Fri	Fri	Fri	Fri	Fri	Fri	Fri	Fri	Fri	Fri	Fri	Fri	Fri	Fri	Fri	Fri	Fri	Fri	Sat
	1 am	2 am	3 am	4 am	5 am	6 am	7 am	8 am	9 am	10 am	11 am	12 pm	1 pm	2 pm	3 pm	4 pm	5 pm	6 pm	7 pm	8 pm	9 pm	10 pm	11 pm	12 am
Houston Pilots N - 610 Bridge	6 13 个	6 13 ↑	6 12 ^	6 12 个	6 12 个	5 10 个	3 9 1	3 8 1	5 9 个	6 10 个	6 13 ↑	7 13 个	8 15 ↑	8 16 个	8 17 个	9 20 ^	10 20	10 21 *	10 21 *	10 21 *\f	10 20 ^	9 18 个	8 18 ተ	8 16 个
Houston Pilots M - Kinder 1	6 13 个	6 13 个	6 12 个	6 12 个	6 12 个	5 10 个	3 9 1	3 8 个	5 9 ↑	6 10 ↑	6 13 ↑	7 13 个	8 15 个	8 16 个	8 17 个	9 20 ^	10 20	10 21 *	10 21 *	10 21 *\footnote{\chi_1}	10 20	9 18 个	8 17 个	8 16 个
Houston Pilots L - Greens Bayou	6 13 个	6 13 个	6 12 个	6 10 个	5 10 个	5 9 ↑	3 9 个	3 8 个	5 9 ↑	6 10 ↑	6 12 ↑	7 13 个	8 15 个	8 16 个	9 17 ^	10 20 **	10 21	10 21 *	10 21 *	10 20	10 20	9 18 个	8 17 个	8 16 个
Houston Pilots K - Shell Crude	6 13 个	6 13 1	6 12 ^	6 12 ^	6 10 个	5 9 ↑	3 9 ↑	3 8 1	5 9 ↑	6 10 个	6 12 ↑	7 13 个	8 15 个	8 16 个	9 18 17	10 20	10 21	10 21 ^	10 21 ^	10 20	10 20 ^	9 18 个	8 17 个	8 16 个
Houston Pilots J - Lynchburg Ferries	6 13 ^	6 13 ↑	6 12 1	5 10 个	5 10 ↑	3 9 ↑	3 8 ↑	3 8 ↑	3 9 ↑	5 10 ↑	6 12 ↑	8 13 ↑	8 15 个	9 16 *	9 18 ^	10 20 /\(\sigma\)	10 21	10 21 ^	10 21 *	10 20 1	9 20 ^	8 18 个	8 16 ↑	8 16 ↑
Houston Pilots I - Exxon 3	10	10	9	8	8	8	7	7	7	8	8	9	10	10	12	13	14	14	15	14	14	13	13	12
	15	15	14	14	14	13	12	10	12	13	13	15	16	17	20	20	22	22	22	21	20	20	18	17
	个	↑	1	1	^	↑	↑	个	↑	1	↑	个	个	4	^	/\(\sigma\)	4	1	^	4	1	1	↑	↑
Houston Pilots H - Morgans Point	10	10	9	9	9	8	8	7	8	8	8	9	10	10	12	13	14	14	14	14	14	13	13	12
	15	15	15	14	14	13	12	12	12	13	14	15	16	18	20	20	22	22	22	21	20	20	18	17
	个	个	个	↑	↑	↑	7	↑	1•	↑	↑	个	7	7	/ \(\(\sigma\)	-	^ *	^	^	1	个	个	↑	↑
Houston Pilots G - 75/76	12	12	12	10	10	10	9	9	9	9	9	10	10	12	13	13	14	15	15	15	15	14	14	13
	16	16	16	15	15	15	14	14	14	14	15	16	18	20	21	21	22	23	22	22	21	20	20	18
	个	个	个	↑	↑	↑	↑	↑	↑	↑	↑	个	个	^	^	/\(\)	^	^	^	个	个	个	↑	↑
Houston Pilots F - 63/64	12	12	12	10	10	10	10	9	9	9	10	10	10	12	13	13	14	15	15	15	14	14	14	13
	16	16	16	15	15	15	15	14	15	15	15	16	18	20	21	21	22	22	22	21	20	20	20	18
	个	↑	个	个	个	↑	个	个	个	个	个	↑	个	^	^	*\	^	^	↑	↑	1	1	1	↑
Houston Pilots E - 51/52	12	13	12	12	12	10	10	10	10	10	10	10	10	12	13	13	13	14	14	14	14	14	14	14
	16	17	16	16	16	15	15	15	15	15	16	17	18	18	20	20	22	22	21	20	20	20	20	20
	个	1	<u>ጥ</u>	个	个	个	个	个	个	个	个	个	个	个	^	个	^	^	^	^	1	个	1	↑
Houston Pilots D - 37/38	12 16 ^	13 17 个	12 16 个	12 16 个	12 16 个	10 15 个	10 15 ↑	10 15 个	10 15 个	10 15 ↑	10 16 个	10 17 ↑	10 17 ↑	12 18 个	12 20 ^	13 20 1	13 21 ^	13 21 个	14 21 个	14 20 1	14 20	14 20 个	14 20 个	14 20 ↑
Houston Pilots C - 25/26	12	12	12	12	10	10	10	10	10	10	10	10	10	10	12	12	13	13	13	13	13	13	13	13
	16	16	16	16	16	15	15	15	15	15	16	16	17	17	18	20	20	20	20	18	20	20	20	18
	17	个	个	个	个	个	↑	个	个	个	个	7	个	个	个	个	^	个	个	^	1	个	个	↑
Houston Pilots B - 11/12	10	10	10	10	10	10	9	9	9	9	9	10	10	10	10	10	12	12	12	12	12	12	12	12
	15	16	15	15	15	15	15	15	15	15	15	15	16	16	16	17	18	18	18	17	18	18	18	17
	*\f	个	个	个	个	↑	个	↑	个	个	个	↑	↑	↑	个	个	个	个	个	个	个	个	个	↑
Houston Pilots A - 1 & 2 Bravo	13	13	13	13	13	12	12	10	10	10	10	9	9	10	10	10	10	12	13	13	13	13	14	14
	17	17	17	17	17	16	16	16	15	15	15	15	15	15	15	16	17	17	18	17	20	20	20	20
	^	*	个	个	个	个	个	个	个	个	↑	↑	↑	↑	↑	个	个	个	个	个	1	个	个	↑

NOTE: This is automated data that may/may not agree with the official BAM thinking that's found on the daily slides.

This data should be used as a guide only.

Houston Pilots: FRI. 6/6/2025





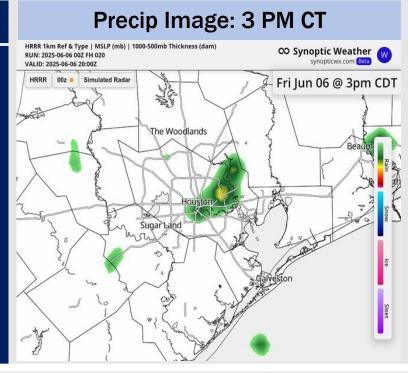
Forecast Discussion

Precip: Isolated showers will be possible from 12 PM to 6 PM for ALL stations today.

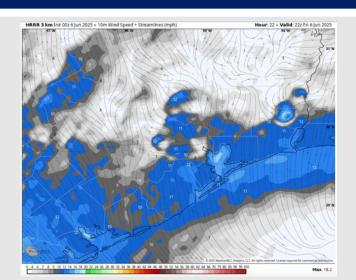
Wind: Winds will be out of the SSE throughout Friday. N of Morgan's Point: Winds will be at 5 – 10 kts. S of Morgan's Point: Winds will be at 10 – 15 kts.

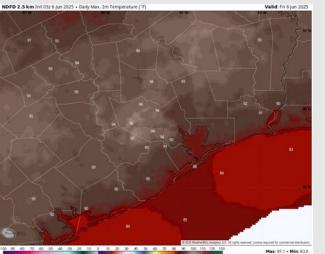
High Temps: N of Morgan's Point: Low 90s F. S of Morgan's Point: Upper 80s F.

Visibility: No visibility concerns today.



Wind Speed: 5 PM CT





High Temps Today

Houston Pilots: SAT. 6/7/2025





Forecast Discussion

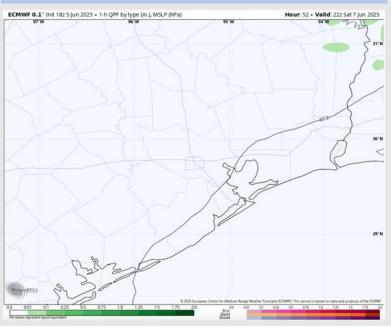
Precip: Favoring dry conditions Saturday.

Wind: Winds will be out of the S Saturday. N of Morgan's Point: Winds will be at 6 – 11 kts. S of Morgan's Point: Winds will be at 10 – 15 kts. Non-thunderstorm wind gusts of 20 – 25 kts will be possible for ALL stations Saturday.

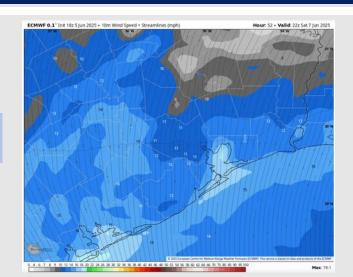
High Temps: N of Morgan's Point: Low 90s F. S of Morgan's Point: Upper 80s F.

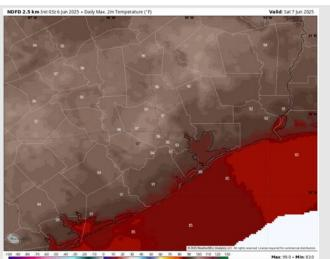
Visibility: No visibility concerns Saturday.

Precip Image: 5 PM CT



Wind Speed: 5 PM CT





High Temps Saturday

Houston Pilots: SUN. 6/8/2025





Forecast Discussion

Precip: Favoring dry conditions Sunday.

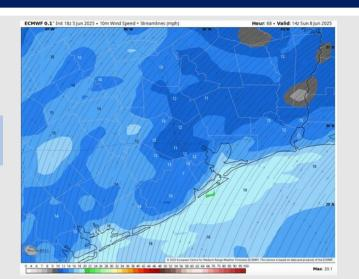
Wind: Winds will be out of the SW Sunday. N of Morgan's Point: Winds will be at 6 – 11 kts. S of Morgan's Point: Winds will be at 11 – 16 kts. Non-thunderstorm wind gusts of 20 – 25 kts possible for ALL stations Sunday.

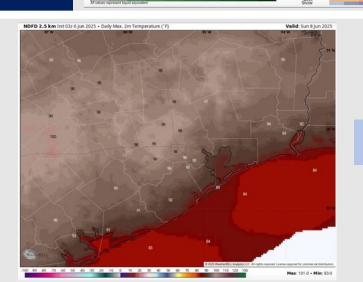
Low Temps: N of Morgan's Point: Mid 90s F. S of Morgan's Point: High 80s F.

Visibility: No visibility concerns for the rest of today.

Precip Image: 5 PM CT ECMWF 0.1* Init 1825 Jun 2025 - 1-h QPF by type (n.), MSLP (hPa) Now No William Start No William Star

Wind Speed 9 AM CT





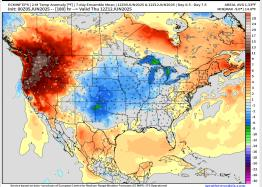
High Temps Sunday

Houston Pilots: 6/6/25



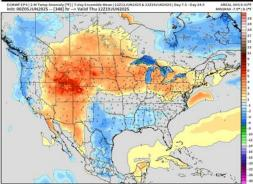


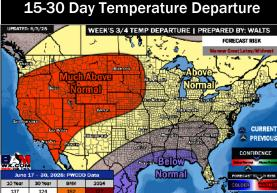
Next 7 Day Temperature Departure



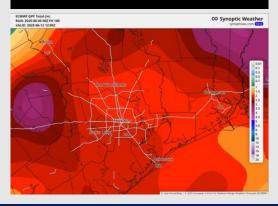
-8 -10 -12 -14

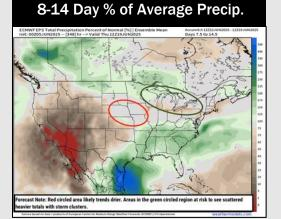
8-14 Day Temperature Departure

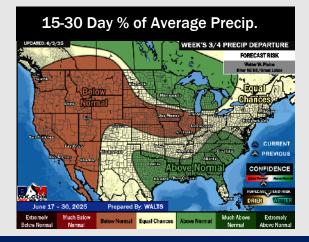




Next 7 Day Total Precipitation







- Temps are expected to be above normal the next 7 days. Isolated rain chances over the weekend, with heavier/widespread rain chances early next week.
- > Below normal temps and much above normal rainfall is favored for days 8 14.
- > Below normal temperatures are favored for mid to late June along with above normal rainfall chances.