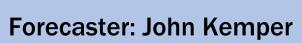
# **Houston Pilots Forecast Package**

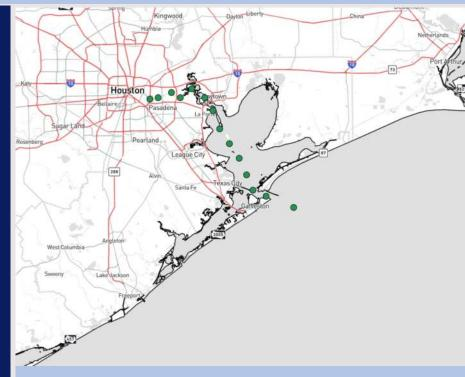
Updated: 11:00 PM CT

Tuesday, April 8, 2025



### **Weather Headlines**

- Dry conditions and calmer winds are favored the next 7-10 days.
- Not currently favoring any fog concerns over the next few days.



**Current Radar: 10:55 PM CT** 



As always, please do not hesitate to reach out to us with any forecast questions at (317)-560-8122. Press 1 for forecast questions.

You can also access real-time forecast updates and 24/7 meteorological chat assistance on your <u>Clarity</u> app. Click <u>here</u> for login assistance.

### Houston Pilots Visibility Chart (miles)





#### **Forecast Confidence**

Above Normal

Below Normal

						I	Normal					Normal												
Visibility	Wed 12 am	Wed 1 am	Wed 2 am	Wed 3 am	Wed 4 am	Wed 5 am	Wed 6 am	Wed 7 am	Wed 8 am	Wed 9 am	Wed 10 am	Wed 11 am	Wed 12 pm	Wed 1 pm	Wed 2 pm	Wed 3 pm	Wed 4 pm	Wed 5 pm	Wed 6 pm	Wed 7 pm	Wed 8 pm	Wed 9 pm	Wed 10 pm	Wed 11 pm
Houston Pilots N - 610 Bridge	10	10	10	10	10	10	10	10	10	10	10	10	10	10	10	10	10	10	10	10	10	10	10	10
Houston Pilots M - Kinder 1	10	10	10	10	10	10	10	10	10	10	10	10	10	10	10	10	10	10	10	10	10	10	10	10
Houston Pilots L - Greens Bayou	10	10	10	10	10	10	10	10	10	10	10	10	10	10	10	10	10	10	10	10	10	10	10	10
Houston Pilots K - Shell Crude	10	10	10	10	10	10	10	10	10	10	10	10	10	10	10	10	10	10	10	10	10	10	10	10
Houston Pilots J - Lynchburg Ferries	10	10	10	10	10	10	10	10	10	10	10	10	10	10	10	10	10	10	10	10	10	10	10	10
Houston Pilots I - Exxon 3	10	10	10	10	10	10	10	10	10	10	10	10	10	10	10	10	10	10	10	10	10	10	10	10
Houston Pilots H - Morgans Point	10	10	10	10	10	10	10	10	10	10	10	10	10	10	10	10	10	10	10	10	10	10	10	10
Houston Pilots G - 75/76	10	10	10	10	10	10	10	10	10	10	10	10	10	10	10	10	10	10	10	10	10	10	10	10
Houston Pilots F - 63/64	10	10	10	10	10	10	10	10	10	10	10	10	10	10	10	10	10	10	10	10	10	10	10	10
Houston Pilots E - 51/52	10	10	10	10	10	10	10	10	10	10	10	10	10	10	10	10	10	10	10	10	10	10	10	10
Houston Pilots D - 37/38	10	10	10	10	10	10	10	10	10	10	10	10	10	10	10	10	10	10	10	10	10	10	10	10
Houston Pilots C - 25/26	10	10	10	10	10	10	10	10	10	10	10	10	10	10	10	10	10	10	10	10	10	10	10	10
Houston Pilots B - 11/12	10	10	10	10	10	10	10	10	10	10	10	10	10	10	10	10	10	10	10	10	10	10	10	10
Houston Pilots A - 1 & 2 Bravo	10	10	10	10	10	10	10	10	10	10	10	10	10	10	10	10	10	10	10	10	10	10	10	10


NOTE: This is automated data that may/may not agree with the official BAM thinking that's found on the daily slides or special visibility report slides. This data should be used as a guide only

### **Houston Pilots Wind Chart**





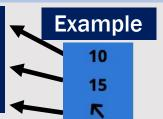
#### **Forecast Confidence**



**Sustained Wind 10 Knots** 

**Gusts 15 Knots** 

Wind from the SE



																						1.4		
Wind	Wed	Wed	Wed	Wed	Wed	Wed	Wed	Wed	Wed	Wed	Wed	Wed	Wed	Wed	Wed	Wed	Wed	Wed	Wed	Wed	Wed	Wed	Wed	Wed
	12 am	1 am	2 am	3 am	4 am	5 am	6 am	7 am	8 am	9 am	10 am	11 am	12 pm	1 pm	2 pm	3 pm	4 pm	5 pm	6 pm	7 pm	8 pm	9 pm	10 pm	11 pm
Houston Pilots N - 610 Bridge	5 8 1	5 8 1	5 9 <b>↑</b>	3 8 7	3 8 7	3 8 7	3 7 1	3 7 <b>1</b>	3 7 1	3 8 7	5 9 1	6 12 7	7 14 7	8 15 1	8 16 7	9 18 1	10 20	10 20 ↑	10 21 7	10 21 ↑	10 21	10 20 ↑	9 17 ↑	8 17 1
Houston Pilots M - Kinder 1	5	5	5	3	3	3	3	3	3	3	5	6	7	8	8	9	10	10	10	10	10	10	9	8
	8	8	9	8	7	8	7	7	7	8	9	12	13	15	16	18	20	20	21	21	21	20	17	17
	1	1	7	7	7	1	1	1	1	7	7	1	7	7	1	<i>†</i>	1	1	↑	↑	1	1	↑	1
Houston Pilots L - Greens Bayou	5	5	5	3	3	3	3	3	3	3	5	6	7	8	8	9	10	10	10	10	10	10	9	8
	8	8	8	8	7	7	7	7	7	8	9	12	13	15	17	18	20	20	21	21	21	20	17	16
	1	7	7	7	7	1	1	7	1	1	7	7	7	7	<b>7</b>	1	↑	↑	↑	1	1	1	↑	↑
Houston Pilots K - Shell Crude	5 8 7	5 8 7	5 8 7	3 8 7	3 7 7	3 7 7	3 7 <b>7</b>	3 7 7	3 7 1	3 8 7	5 9 7	6 12 7	7 13 7	8 15 7	9 17 <b>7</b>	9 18 7	10 20 1	10 20	12 21 ↑	10 21 1	10 21 1	10 20 1	9 17 ↑	8 16 ↑
Houston Pilots J - Lynchburg Ferries	3	3	3	3	3	3	3	3	3	3	5	6	7	8	9	10	10	10	12	12	10	10	9	8
	7	7	8	7	7	7	7	6	6	7	9	12	13	15	17	18	20	21	21	21	21	20	17	16
	7	7	7	7	7	7	1	7	1	1	7	1	7	17	1	↑	1	1	1	1	1	1	↑	1
Houston Pilots I - Exxon 3	6	6	6	6	6	6	5	5	5	6	6	7	8	9	10	10	12	13	13	14	14	13	13	12
	9	9	9	8	8	8	8	8	8	8	10	12	14	15	17	18	20	21	22	22	22	20	18	17
	7	7	7	7	7	7	7	7	7	7	7	7	7	↑	1	个	1	1	1	↑	↑	↑	↑	17
Houston Pilots H - Morgans Point	6	6	6	6	6	6	6	5	5	6	6	7	8	9	10	12	13	13	14	14	14	13	13	12
	9	9	9	9	8	8	8	8	8	9	10	12	14	15	17	20	20	22	22	22	22	20	18	17
	7	7	7	ブ	7	7	7	7	1	7	7	T	↑	↑	1	1	1	1	1	↑	↑	↑	1	1
Houston Pilots G - 75/76	7	8	8	7	7	7	7	7	7	7	8	8	9	10	12	13	13	14	15	15	15	15	14	13
	10	10	12	10	10	10	10	10	10	12	12	14	15	17	20	21	21	22	23	24	22	21	21	20
	7	7	7	7	ブ	7	7	7	1	1	7	1	1	↑	1	1	1	1	↑	↑	↑	1	1	1
Houston Pilots F - 63/64	8 10 7	8 10 7	8 12 7	8 10 7	7 10 1	7 10 7	7 10 7	7 10 ↑	7 12 1	8 12 7	8 13 7	9 14 7	10 16 ↑	10 17 ↑	12 20	13 21 1	13 21 1	14 22 1	15 23 ↑	15 23 ↑	15 22 1	15 21 1	14 20 7	13 20 ↑
Houston Pilots E - 51/52	8	8	8	8	8	8	8	8	8	8	8	9	10	12	12	13	13	14	15	15	15	15	14	13
	10	12	12	12	12	12	12	12	12	13	14	15	16	17	20	21	21	22	23	22	22	21	20	20
	7	7	7	7	7	7	7	7	<b>7</b>	7	↑	↑	↑	↑	↑	1	↑	↑	↑	↑	1	1	1	↑
Houston Pilots D - 37/38	8 10 7	8 12 7	8 12 7	8 12 7	8 12 7	8 12 7	8 12 7	8 12 ↑	8 13 个	8 13 ↑	9 14 个	10 15 个	10 16 ↑	12 17 ↑	13 20 ↑	13 21 ↑	13 21 ↑	13 22 ↑	14 22 ↑	15 22 ↑	15 22 ↑	14 20 7	14 20	13 20 ↑
Houston Pilots C - 25/26	7	8	8	8	8	8	8	8	8	8	9	10	10	12	12	13	13	13	14	14	14	14	13	13
	10	10	12	12	12	12	12	12	13	13	14	15	16	17	18	20	20	21	21	21	21	20	20	20
	7	7	7	7	7	7	1	↑	↑	↑	↑	↑	↑	<b>7</b>	7	7	7	1	7	1	1	7	1	↑
Houston Pilots B - 11/12	6 10 7	7 10 7	8 12 7	7 12 7	7 12 ブ	7 12 7	7 12 1	8 12 ↑	8 13 ↑	8 13 ↑	8 14 ↑	9 14 ↑	10 15 ↑	10 16 7	12 17 7	12 18 7	13 20 1	13 20 1	13 20 1	13 20 1	13 20 1	13 20 1	13 18	13 18 1
Houston Pilots A - 1 & 2 Bravo	8 10 7	8 12 1	8 13 7	8 13 7	8 13 1	8 13 7	8 13 ↑	8 13 ↑	9 14 ↑	9 14 1	10 15 1	10 15 ↑	10 16 ↑	10 16 个	12 17 1	12 17 17	12 18 1	13 18 1	13 20 1	13 20 1	14 20	14 20 1	14 20	14 21 1

NOTE: This is automated data that may/may not agree with the official BAM thinking that's found on the daily slides.

This data should be used as a guide only.

## Houston Pilots: WED. 4/9/2025





### **Forecast Discussion**

**Precip:** Favoring dry conditions for today.

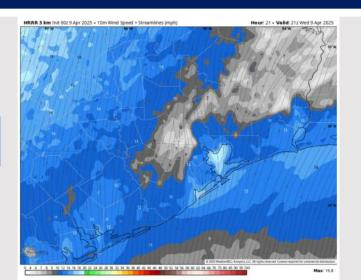
Wind: Winds will be out of the S/SW throughout the day. N of Morgan's Point: Winds will be at 5 – 10 kts for today. S of Morgan's Point: Winds will be at 8 - 13 kts through 3PM, before increasing to 10 -15 kts for the remainder of the afternoon and evening. For very brief periods of time, wind gusts may reach 20 kts for Stations S of Morgan's Point after 1 PM.

High Temps: N of Morgan's Point: Near 80 F. S of Morgan's Point: Low 70s F.

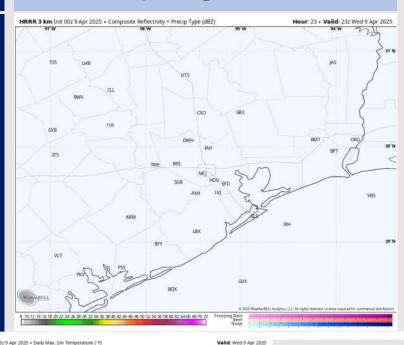
Visibility: No fog concerns for today.

Wind Speed

4 PM CT



#### Precip Image: 6 PM CT





High Temps Today

## Houston Pilots: THU. 4/10/2025





### **Forecast Discussion**

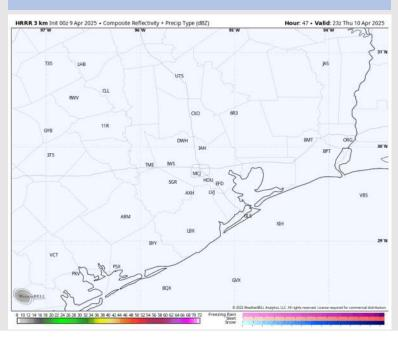
**Precip:** Dry conditions are favored Thursday.

Wind: Winds will be out of the SSW throughout the day. N of Morgan's Point: Winds will be at 3 - 8kts through all of Thursday. S of Morgan's Point: Winds will be at 10—15 kts for all of Thursday.

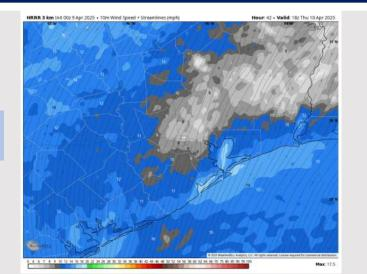
High Temps: N of Morgan's Point: Mid 80s F. S of Morgan's Point: Low to Mid 70s F.

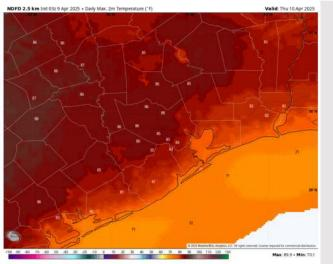
Visibility: No fog concerns for Thursday.

#### Precip Image: 6 PM CT



Wind Speed: 1 PM CT





High Temps Thursday

# Houston Pilots: FRI. 4/11/2025





### **Forecast Discussion**

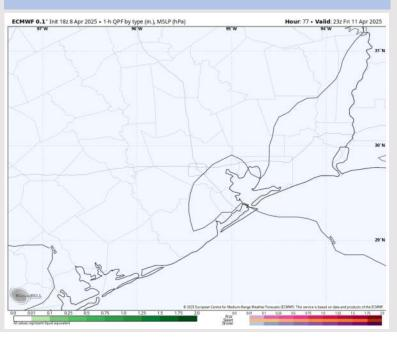
**Precip:** Favoring dry conditions for Friday

Wind: Winds will be be out of the S / SE throughout Friday. N of Morgan's Point: Winds will be at 3 – 8 kts for all of Friday. S of Morgan's Point: Winds will be 5 - 10 kts for the through 5AM before increasing to 8-13 kts.

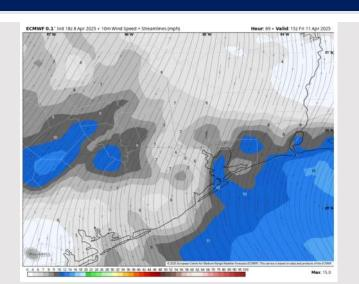
High Temps: N of Morgan's Point: Low-Mid 80s F. S of Morgan's Point: Mid 70s F.

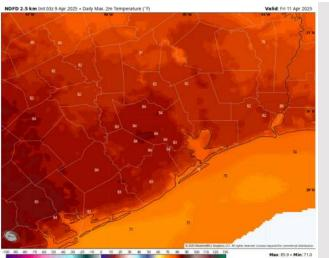
Visibility: Fog is not expected for Friday.

#### Precip Image: 6 PM CT



Wind Speed: 11 PM CT





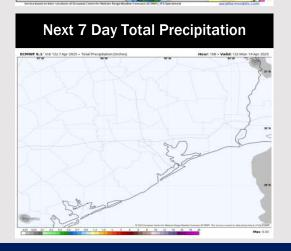
High Temps Friday

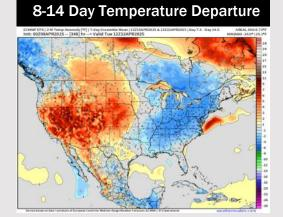
# **Houston Pilots: 4/9/25**

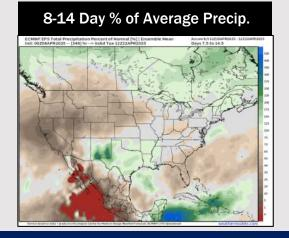




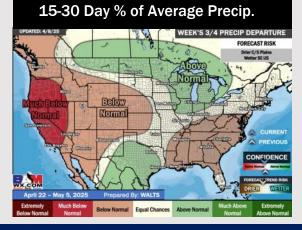












- > Temps are expected to be near normal the next 7 days. Favoring dry conditions the next 7 days.
- > Near normal temps and above normal rainfall is favored 8 14 days from now.
- Above normal temperatures and slightly above normal precipitation is favored 15 30 days from now.