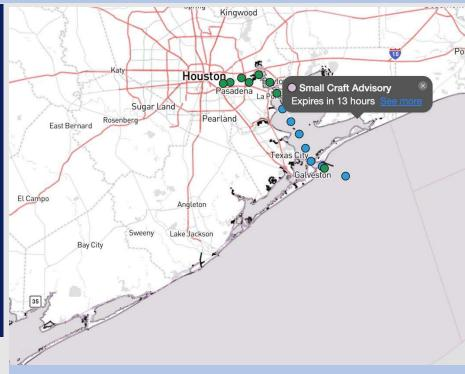
Houston Pilots Forecast Package

Updated: 12:10 PM CT Sunday, April 6, 2025

Forecaster: Adam Feick



- An extended period of elevated winds will continue through today.
- Dry conditions and calmer winds will continue through into next week.
- Not currently favoring any fog concerns over the next few days.



Current Radar: 12:00 PM CT



As always, please do not hesitate to reach out to us with any forecast questions at (317)-560-8122. Press 1 for forecast questions.

You can also access real-time forecast updates and 24/7 meteorological chat assistance on your <u>Clarity</u> app. Click <u>here</u> for login assistance.

Houston Pilots Extended Range Visibility Report





Wednesday 4/9/25

No fog concerns for Wednesday.

Thursday 4/10/25

No fog concerns for Thursday.

Forecast Confidence

Above Normal

Below Normal

Forecast Confidence Above **Below** Normal Normal

Friday 4/11/25

No fog concerns for Friday.

Chance for Fog

Wednesday AM

Wednesday PM

Thursday AM

Thursday PM

Friday AM

Unlikely

Unlikely

Unlikely

Unlikely

Unlikely

Friday PM Unlikely

Forecast Confidence

Above Normal

Below Normal

Houston Pilots Visibility Chart (miles)





Forecast Confidence

Above Normal



Visibility	Sun 2 pm	Sun 3 pm	Sun 4 pm	Sun 5 pm	Sun 6 pm	Sun 7 pm	Sun 8 pm	Sun 9 pm	Sun 10 pm	Sun 11 pm	Mon 12 am	Mon 1 am	Mon 2 am	Mon 3 am	Mon 4 am	Mon 5 am	Mon 6 am	Mon 7 am	Mon 8 am	Mon 9 am	Mon 10 am	Mon 11 am	Mon 12 pm	Mon 1 pm
Houston Pilots N - 610 Bridge	10	10	10	10	10	10	10	10	10	10	10	10	10	10	10	10	10	10	10	10	10	10	10	10
Houston Pilots M - Kinder 1	10	10	10	10	10	10	10	10	10	10	10	10	10	10	10	10	10	10	10	10	10	10	10	10
Houston Pilots L - Greens Bayou	10	10	10	10	10	10	10	10	10	10	10	10	10	10	10	10	10	10	10	10	10	10	10	10
Houston Pilots K - Shell Crude	10	10	10	10	10	10	10	10	10	10	10	10	10	10	10	10	10	10	10	10	10	10	10	10
Houston Pilots J - Lynchburg Ferries	10	10	10	10	10	10	10	10	10	10	10	10	10	10	10	10	10	10	10	10	10	10	10	10
Houston Pilots I - Exxon 3	10	10	10	10	10	10	10	10	10	10	10	10	10	10	10	10	10	10	10	10	10	10	10	10
Houston Pilots H - Morgans Point	10	10	10	10	10	10	10	10	10	10	10	10	10	10	10	10	10	10	10	10	10	10	10	10
Houston Pilots G - 75/76	10	10	10	10	10	10	10	10	10	10	10	10	10	10	10	10	10	10	10	10	10	10	10	10
Houston Pilots F - 63/64	10	10	10	10	10	10	10	10	10	10	10	10	10	10	10	10	10	10	10	10	10	10	10	10
Houston Pilots E - 51/52	10	10	10	10	10	10	10	10	10	10	10	10	10	10	10	10	10	10	10	10	10	10	10	10
Houston Pilots D - 37/38	10	10	10	10	10	10	10	10	10	10	10	10	10	10	10	10	10	10	10	10	10	10	10	10
Houston Pilots C - 25/26	10	10	10	10	10	10	10	10	10	10	10	10	10	10	10	10	10	10	10	10	10	10	10	10
Houston Pilots B - 11/12	10	10	10	10	10	10	10	10	10	10	10	10	10	10	10	10	10	10	10	10	10	10	10	10
Houston Pilots A - 1 & 2 Bravo	10	10	10	10	10	10	10	10	10	10	10	10	10	10	10	10	10	10	10	10	10	10	10	10
NOTE: This is a	uton	nata	d da	ta th	at m	av/	mav	not	agra	Δ wit	th th	a off	ficial	B/V	/l thi	nkin	ơ tha	at'e f	oun	d on	the	daily	elid	20

NOTE: This is automated data that may/may not agree with the official BAM thinking that's found on the daily slides or special visibility report slides. This data should be used as a guide only

Houston Pilots Wind Chart





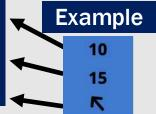
Forecast Confidence



Sustained wind 10 Knots

Gusts 15 Knots

Wind from the SE



Wind	Sun 2 pm	Sun 3 pm	Sun 4 pm	Sun 5 pm	Sun 6 pm	Sun 7 pm	Sun 8 pm	Sun 9 pm	Sun 10 pm	Sun 11 pm	Mon 12 am	Mon 1 am	Mon 2 am	Mon 3 am	Mon 4 am	Mon 5 am	Mon 6 am	Mon 7 am	Mon 8 am	Mon 9 am	Mon 10 am	Mon 11 am	Mon 12 pm	Mon 1 pm
Houston Pilots N - 610 Bridge	14 26 3/	14 28 31	14 26 N	14 26 N	14 26 V	14 25 V	13 24 V	13 23 V	12 22 J	10 21 •	10 21 •	10 20 ↓	9 18 2	9 18 \\	8 18 2	8 17 31	8 17 <u>\</u>	8 17 <u>\</u> 1	8 17 3	9 20 3/	10 21 •	10 22 •	12 23 J	12 23 \
Houston Pilots M - Kinder 1	14 26 V	14 26 3	14 26 3	14 26 31	14 26 V	14 25 3/	13 24 V	12 23 V	12 22 J	10 21 ¥	10 21 1	10 20 1	9 18 2	9 18 1⁄2	9 18 2	8 17 <u>\</u>	8 17 \\\\\\\\\\\\\\\\\\\\\\\\\\\\\\\\\\\	8 17 <u>\</u>	8 17 <u>\</u>	9 20 3/	10 21 3/	10 22 •	12 23 J y	12 23 J
Houston Pilots L - Greens Bayou	14 25 N	14 26 3	14 26	14 26 N	14 26 3/	14 25 V	13 24 V	13 23 V	12 22 3/	10 21 1	10 21 ¥	10 20 Y	9 18 2	9 18 1	9 18 2	9 17 31	9 17 31	9 17 \s/r	9 17 Y	10 20 3/	10 21 3	12 22 •	12 23 V	13 23 \
Houston Pilots K - Shell Crude	14 25 V	14 25	14 25 V	14 25 V	14 26 V	14 25 V	13 24 V	12 23 \(\frac{1}{2}\)	12 22 \(\frac{1}{2}\)	10 21 \(\frac{1}{2}\)	10 21 \(\frac{1}{2}\)	10 20 3/	9 18 2	9 18 \(\alpha\)	9 18 2/	9 18 12	9 18 \(\sqrt{s}\)	9 18 1	9 18 12	10 20 3/	10 21 V	12 22 •	12 23 •	13 23 \
Houston Pilots J - Lynchburg Ferries	14 25 3	14 25 3	14 25 3	14 25 3	14 25 V	14 24 V	13 24 V	12 23 \(\frac{1}{2}\)	12 21 \(\frac{1}{2}\)	10 21 Y	10 21 3	10 20 3/	9 18 2	9 18 \sqrt{y}	9 18 1	9 17 3	9 17 V	9 17 \sqrt{y}	9 17 3v	10 20 3	10 21	12 22 •	13 23 V	13 23 V
Houston Pilots I - Exxon 3	15 25 31	15 25 3	15 25 Va	15 25 V	16 25 V	16 25 V	15 24 V	15 23 \rightarrow	15 22 V	15 22 \rightarrow	15 22 \rightarrow	14 21 ¥	13 20 3	13 20 V	13 20 3/	13 18 1	13 20 \(\frac{1}{2}\)	13 20 V	13 18 2	13 20 3/	14 21 •	14 22 •	14 22 J	13 22 J
Houston Pilots H - Morgans Point	15 25 Va	15 25 31	15 25 Va	15 25 \sqrt{y}	16 25 V	16 25 3/	15 24 V	15 23 \sqrt{y}	15 23 \sqrt{y}	15 22 3	15 22 ¥	14 22 3/	14 21 3	14 20 \(\frac{1}{2}\)	13 20 3/	13 20 3/	13 20 \(\frac{1}{2}\)	13 20 3/	13 20 3/	13 21 3/	14 21 •	14 22 •	14 22 J	13 22 J
Houston Pilots G - 75/76	16 26 31	16 28 31	17 28 3/	17 28 3	18 28 3/	18 26 V	17 26 3/	17 25 V	17 25 V	17 25 V	17 25 V	17 23 V	16 22 3	16 23 \(\frac{1}{2}\)	16 22 3/	16 23 \(\frac{1}{2}\)	16 23 \sqrt{y}	16 23 \sqrt{s}	16 23 V	16 22 •	16 23 •	16 23 ↓	15 24 \$	15 24 \$
Houston Pilots F - 63/64	17 26 31	17 28 V	17 28 3/	17 28 3/	18 28 3/	18 26 3/	17 25 V	17 25 V	18 25 V	17 25 V	18 25 V	17 24 Y	17 23 V	17 23 V	17 23 V	17 23 V	17 24 3/	17 24 \$	17 23	17 23	17 23	16 23 •	16 24 \$	15 24 \$
Houston Pilots E - 51/52	17 26 1	17 28 3	17 28 V	17 28 V	18 28 3/	18 26 V	18 26 V	18 26 \(\frac{1}{2}\)	18 25 V	18 26 \$\sqrt{\sq}}}}}}}\sqrt{\sqrt{\sqrt{\sqrt{\sqrt{\sqrt{\sqrt{\sqrt{\sqrt{\sqrt{\sqrt{\sqrt{\sqrt{\sqrt{\sqrt{\sqrt{\sq}}}}}}}\sqrt{\sqrt{\sint{\sint}}}}}}}}\signt{\sqrt{\sqrt{\sq}}}}}}}}}}}}}}}}}}}}}}}}}}}}}}}}}}}}	18 26 V	18 24 Y	17 24 Y	17 24 \sqrt{s}	17 24 3/	17 24 3	17 24 \(\frac{1}{2}\)	17 24 \$	17 24	17 24 •	17 24 •	17 24 •	16 24 \$	16 25 \$
Houston Pilots D - 37/38	17 28 3/	17 28 V	18 29 V	17 28 3/	18 28 V	18 26 3/	18 26 V	18 26 \(\frac{1}{2}\)	18 26 \sqrt{s}	18 26 J	20 26 V	18 25 V	17 24 3	18 25 V	18 25 \	17 24 Y	18 25 \sqrt{s}	18 25 \$	17 24	17 25	17 25	17 25 J	17 25 J	16 25 \$
Houston Pilots C - 25/26	18 28 3/	18 29 3/	18 28 3/	18 28 3/	18 28 V	18 26 3/	18 26 3/	18 26 \sqrt{y}	18 26 V	20 26 \\	20 26 V	18 25 V	18 25 J	18 25 V	18 25 \$/	18 25 V	18 25 3/	18 25 \$	18 25	18 25	18 25 \$	17 25	17 25 \$	17 25 \$
Houston Pilots B - 11/12	18 26 V	18 28 3/	18 28 3/	18 28 3/	18 26 V	18 26 V	17 26 V	17 26 V	18 26 _\	18 26 ↓	18 26 1/	18 25 ↓	17 24 Jy	17 25	17 25 V	17 25 V	18 25 V	18 25 \$	17 25	17 25	17 25	17 25 ↓	17 24 J y	17 25 \$
Houston Pilots A - 1 & 2 Bravo	20 29 3r	20 30 3v	21 30 3	20 29 3/	21 29 3/	20 29 3/	20 29 3/	21 28 3/	21 29 V	21 29 J	21 29 J	21 29 •	20 28 J	21 29 V	21 29 V	20 28 •	21 28 J	21 29 \$	20 28 •	20 28	20 28 •	20 28 \$/	20 26 J	18 26 1

NOTE: This is automated data that may/may not agree with the official BAM thinking that's found on the daily slides.

This data should be used as a guide only.

Houston Pilots: SUN. 4/6/2025





Forecast Discussion

Precip: Favoring dry conditions for the rest of the day today.

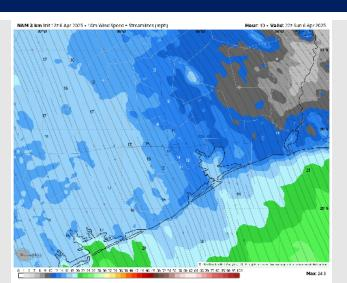
Wind: Winds will be out of the NW through the rest of the day. N of Morgan's Point: Winds will be at 8 - 14 kts through the rest of the day. S of Morgan's Point: Winds will be at 16 - 23 kts throughout the day. Wind gusts of near 20 - 25 kts will be in play for N of Morgan's Point through the rest of the day, while Stations S of Morgan's Point will see 25 - 30 kts wind gusts.

Low Temps: N of Morgan's Point: Upper 40s F. S of Morgan's Point: Low 50s F.

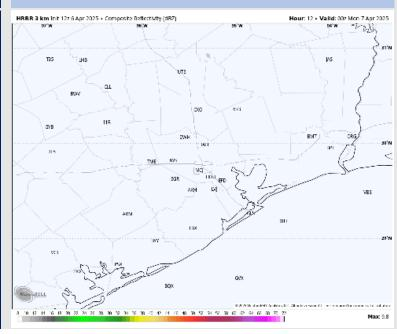
Visibility: No fog concerns for the rest of the day.

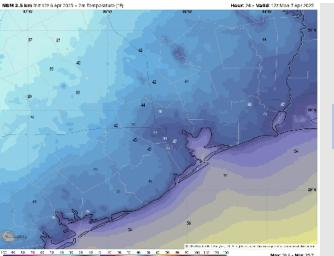
Wind Speed

5 PM CT



Precip Image: 7 PM CT





Low Temps MON AM

Houston Pilots: Mon. 4/7/2025





Forecast Discussion

Precip: Dry conditions are favored throughout Monday.

Wind: Winds will be out of the NW throughout Monday. N of Morgan's Point: Winds will be at 5 -12 kts through 8 PM, decreasing to 2 – 7 kts after that time. S of Morgan's Point: Winds will be at 15 - 20 kts through 12 PM, decreasing to 10 -15 kts after that time. Gusts up to 30 kts will be in play for Stations S of Morgan's Point throughout Monday.

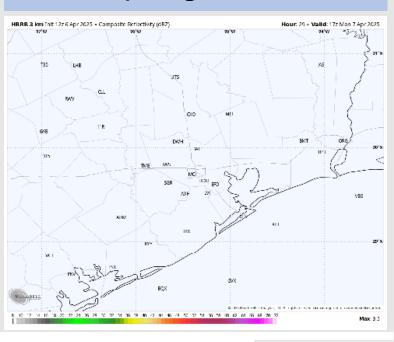
High Temps: N of Morgan's Point: Mid 60s F. S of Morgan's Point: Low 60s F.

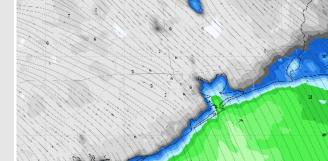
Visibility: No fog concerns for Monday.

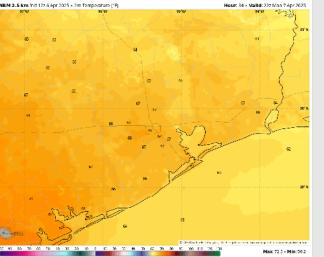
Wind Speed:

6 AM CT

Precip Image: 12 PM CT







High Temps Monday

Houston Pilots: TUE. 4/8/2025





Forecast Discussion

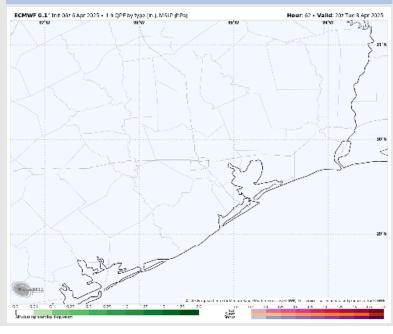
Precip: Favoring dry conditions for Tuesday.


Wind: Winds will be out of the Nthrough 11 AM, becoming variable in direction for the PM. N of Morgan's Point: Winds will be at 3 – 8 kts throughout the day. S of Morgan's Point: Winds will be at 10 - 15 kts through 10 AM, decreasing to 3 – 8 kts for the rest of the day.

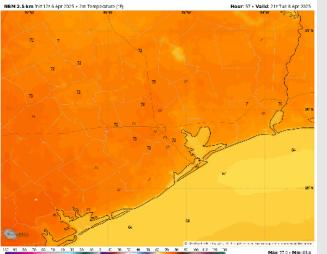
High Temps: N of Morgan's Point: Low 70s F. S of Morgan's Point: Upper 60s F.

Visibility: Fog is not favored for Tuesday.

Precip Image: 3 PM CT





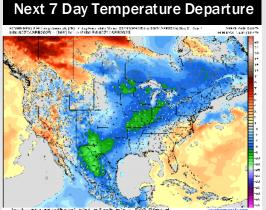



High Temps Tuesday

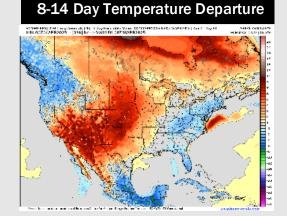
Houston Pilots: 4/6/25

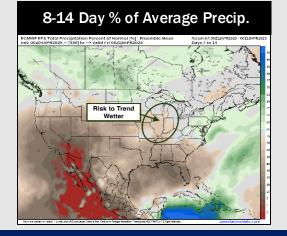


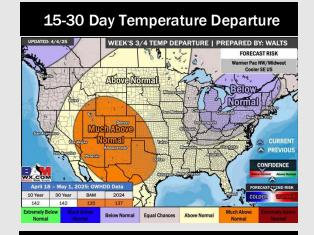


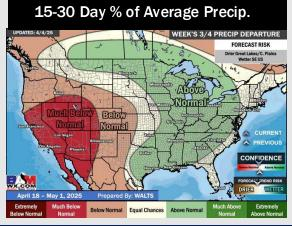












- > Temps are expected to be slightly below normal for the next 7 days. Scattered showers and storms favored this weekend.
- > Near normal temps and much below normal rainfall are expected for week 2.
- > Above normal temperatures and above normal precipitation chances are expected for the weeks 3/4 timeframe.