Houston Pilots Forecast Package

Updated: 1:15 PM CT Sunday, March 16, 2025

Forecaster: Hope Kleitsch

Weather Headlines

- Winds are expected to increase on Tuesday, with wind gusts of 25 – 30 kts.
- We'll need to watch for elevated wave heights of 3 – 4 ft on Tuesday at the Boarding Station.
- No fog threats favored over the next
 72 hours.



Houston Pilots

Current Radar: 1:15 PM CT

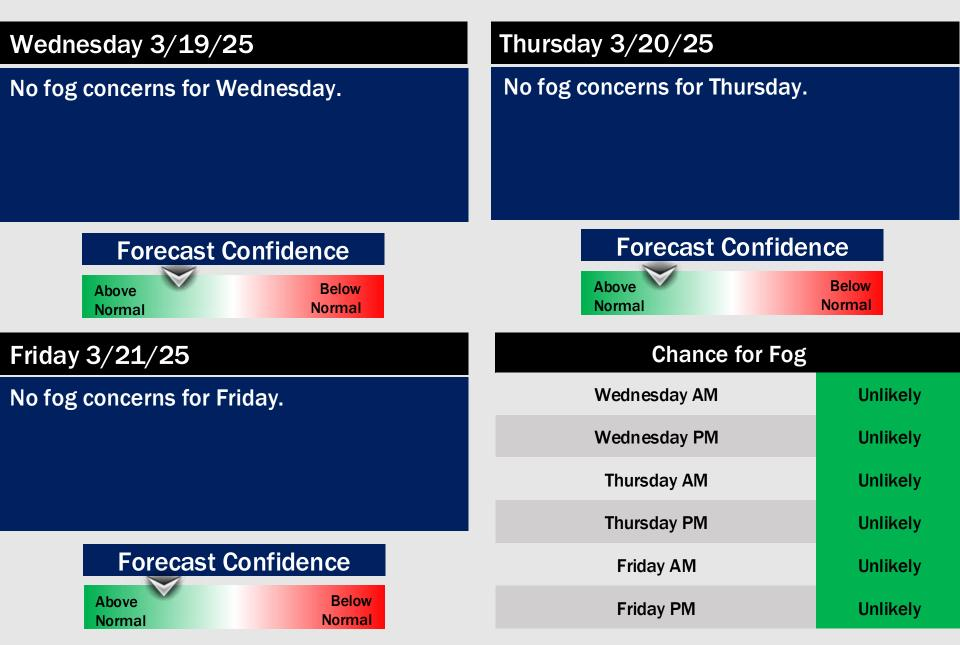


As always, please do not hesitate to reach out to us with any forecast questions at (317)-560-8122. Press 1 for forecast questions.

You can also access real-time forecast updates and 24/7 meteorological chat assistance on your <u>Clarity</u> app. Click <u>here</u> for login assistance.

Houston Pilots Extended Range Visibility Report





Houston Pilots Visibility Chart (miles)



						Forecast Confidence																		
							bove orma			Below Normal														
Visibility	Sun 3 pm	Sun 4 pm	Sun 5 pm	Sun 6 pm	Sun 7 pm	Sun 8 pm	Sun 9 pm	Sun 10 pm	Sun 11 pm	Mon 12 am	Mon 1 am	Mon 2 am	Mon 3 am	Mon 4 am	Mon 5 am	Mon 6 am	Mon 7 am	Mon 8 am	Mon 9 am	Mon 10 am	Mon 11 am	Mon 12 pm	Mon 1 pm	Mon 2 pm
Houston Pilots N - 610 Bridge	10	10	10	10	10	10	10	10	10	10	10	10	10	10	10	10	10	10	10	10	10	10	10	10
Houston Pilots M - Kinder 1	10	10	10	10	10	10	10	10	10	10	10	10	10	10	10	10	10	10	10	10	10	10	10	10
Houston Pilots L - Greens Bayou	10	10	10	10	10	10	10	10	10	10	10	10	10	10	10	10	10	10	10	10	10	10	10	10
Houston Pilots K - Shell Crude	10	10	10	10	10	10	10	10	10	10	10	10	10	10	10	10	10	10	10	10	10	10	10	10
Houston Pilots J - Lynchburg Ferries	10	10	10	10	10	10	10	10	10	10	10	10	10	10	10	10	10	10	10	10	10	10	10	10
Houston Pilots I - Exxon 3	10	10	10	10	10	10	10	10	10	10	10	10	10	10	10	10	10	10	10	10	10	10	10	10
Houston Pilots H - Morgans Point	10	10	10	10	10	10	10	10	10	10	10	10	10	10	10	10	10	10	10	10	10	10	10	10
Houston Pilots G - 75/76	10	10	10	10	10	10	10	10	10	10	10	10	10	10	10	10	10	10	10	10	10	10	10	10
Houston Pilots F - 63/64	10	10	10	10	10	10	10	10	10	10	10	10	10	10	10	10	10	10	10	10	10	10	10	10
Houston Pilots E - 51/52	10	10	10	10	10	10	10	10	10	10	10	10	10	10	10	10	10	10	10	10	10	10	10	10
Houston Pilots D - 37/38	10	10	10	10	10	10	10	10	10	10	10	10	10	10	10	10	10	10	10	10	10	10	10	10
Houston Pilots C - 25/26	10	10	10	10	10	10	10	10	10	10	10	10	10	10	10	10	10	10	10	10	10	10	10	10
Houston Pilots B - 11/12	10	10	10	10	10	10	10	10	10	10	10	10	10	10	10	10	10	10	10	10	10	10	10	10
Houston Pilots A - 1 & 2 Bravo	10	10	10	10	10	10	10	10	10	10	10	10	10	10	10	10	10	10	10	10	10	10	10	10

NOTE: This is automated data that may/may not agree with the official BAM thinking that's found on the daily slides or special visibility report slides. This data should be used as a guide only

Houston Pilots Wind Chart



							-				Weattlet. made. Shipple.													
		Forecast Confidence									Sustained wind 10							Knot	ts		Ex	am	ple	
	At	Above						Be	elow					Gusts 15 Knots						+		10		
		Normal				Normal								Wind from the SE						15				
Wind	Sun	Sun	Sun	Sun	Sun	Sun	Sun	Sun	Sun	Mon	Mon	Mon	Mon	Mon	Mon	Mon	Mon	Mon	Mon	Mon	Mon	Mon	Mon	Mon
	3 pm	4 pm	5 pm	6 pm	7 pm	8 pm	9 pm	10 pm	11 pm	12 am	1 am	2 am	3 am	4 am	5 am	6 am	7 am	8 am	9 am	10 am	11 am	12 pm	1 pm	2 pm
Houston Pilots N - 610 Bridge	7	7	8	7	6	6	5	3	3	3	3	2	2	2	2	2	2	2	3	5	6	8	10	10
	14	15	15	15	13	10	9	8	8	7	6	6	6	5	5	5	5	5	7	9	13	15	18	21
	14	لا	על	لا	لا	ע	↓	4	K	K	K	17	17	个	1	K	K	K	K	K	个	↑	7	1
Houston Pilots M - Kinder 1	7	7	8	7	6	6	5	3	3	3	3	2	2	2	1	1	2	2	3	5	6	8	10	10
	14	15	15	15	13	10	9	8	7	7	6	6	5	5	5	5	5	5	7	9	13	15	18	21
	צו	ע	لا	ע	ע	על	1	4	K	4	r	1	4	个	ላ	K	K	K	K	r	个	↑	1	↑
Houston Pilots L - Greens Bayou	7	7	8	7	6	6	5	3	3	3	3	2	2	1	1	1	2	2	3	3	6	8	10	10
	14	15	15	15	13	10	9	8	7	7	6	6	5	5	5	3	5	5	7	8	12	15	18	20
)	V	ע	1	ע	על	4	4	K	K	17	1	1	ተ	K	K	K	K	K	17	^	↑	↑	↑
Houston Pilots K - Shell Crude	7 14 14	7 14 1	8 15 12	7 14 ש	6 13 ער	6 10 12	5 9 4	3 8 4	3 7 K	3 7 K	3 6 ~	2 5 1 1	2 5 1	1 5 1	1 5 ~	1 3 ~	1 5 K	2 5 K	3 6 K	3 8 ~	6 12 4	8 15 1	10 18 个	10 20 ↑
Houston Pilots J - Lynchburg Ferries	R	7 14 24 8	8 15 12 8	7 14 צ	6 12 ע	6 9 1/2 8	5 8 4 6	3 7 & 6	3 7 K	3 6 K	2 5 1 3	2 5 1 3	1 5 4 3	1 3 个 3	1 3 K 3	1 3 K 3	1 3 K 3	2 5 K 3	3 6 K 5	3 8 ~ 6	6 12 7 8	8 15 个 9	10 18 个 10	10 20 ↑ 13
Houston Pilots I - Exxon 3	7 14 27 7	8 14 12 7	8 15 12 8	8 15 لا	8 13 الا 8	8 12 12 7	6 10 ⊻ 6	6 9 4 6	6 8 K 6	5 7 7 5	3 6 1 3	3 6 1 3	3 6 1 3	3 5 1 3	3 5 K 2	3 5 K 3	3 5 K 3	3 5 K 3	5 7 K 5	6 9 K 6	8 13 个 7	9 15 个 9	10 18 个 10	13 20 ↑ 13
Houston Pilots H - Morgans Point	י 13 ער 7	7 14 24 7	ہ 15 الا	8 14 8	8 13 אוב	12 12 12 8	10 12 7	9 K 6	8 K 6	5 7 K 6	5 6 7 5	5 6 个	6 个 3	5 ↑ 3	2 5 1 3	5 K 3	5 K 3	5 5	5 7 K	9 K 7	13 17 8	15 个 10	10 18 7 12	13 20 个 13
Houston Pilots G - 75/76	13 ↓ 7	14 ↓ 6	14 」 7	14 ك	13 עב 8	12 K 8	10 ~ 7	9 ~ 6	9 K 6	7 7 6	7 ~ 5	7 个 5	7 个 3	6 个 3	6 1 3	6 K 3	6 K 3	7 K 5	8 K 6	10 ~ 7	14 7 8	16 个 10	20 个 12	21 个 13
Houston Pilots F - 63/64	12	13	14	13	13	12	10	9	9	8	7	7	7	6	6	6	7	7	9	10	14	16	18	21
	↓	✔	↓	Jy	→	个	个	1	K	1	1	个	个	↑	个	K	へ	へ	K	下	K	个	个	个
	6	6	6	7	7	8	7	6	6	6	5	5	3	3	3	3	3	5	6	7	8	10	12	13
Houston Pilots E - 51/52	12	12	12	12	12	12	10	10	9	8	8	7	7	7	7	6	7	7	9	10	14	16	18	20
	↓	↓	↓	↓	7	7	7	7	个	7	1	个	个	↑	个	K	K	K	K	下	/\	个	个	个
	6	6	6	6	7	7	7	6	6	6	5	5	3	3	3	3	5	5	6	7	8	10	12	13
Houston Pilots D - 37/38	12	12	12	12	12	12	10	9	9	8	7	7	7	7	7	6	7	7	9	10	14	16	18	20
	↓	↓	↓	7	7	7	7	7	个	1	1	个	个	个	个	へ	K	K	K	下	~	个	个	个
	6	6	6	6	6	7	6	6	6	6	5	5	3	3	3	3	5	6	6	7	8	10	10	13
Houston Pilots C - 25/26	10	10	10	10	10	10	10	9	9	7	7	7	7	7	7	7	7	8	9	10	14	16	17	20
	↓	↓	↓	71	7	7	7	7	个	个	个	个	个	个	个	K	K	K	K	下	/\	个	个	个
	6	6	6	6	6	6	6	6	6	5	5	5	3	3	3	3	3	5	6	7	8	9	10	12
Houston Pilots B - 11/12	10	9	9	9	9	10	9	9	8	7	7	7	7	7	7	7	7	8	9	10	13	15	16	18
	Ju	1/2	1/2	71	7	7	7	7	个	个	个	个	个	个	个	へ	へ	K	K	下	个	个	个	个
	7	6	6	6	7	7	7	6	6	6	6	6	5	5	5	6	6	6	7	8	9	9	10	10
Houston Pilots A - 1 & 2 Bravo	10	9	9	10	10	10	10	9	9	8	8	8	7	7	7	8	9	9	10	12	14	15	15	17
	ע	ע	لا	7	71	7	7	7	7	个	个	个	个	1	K	K	K	K	K	K	K	个	个	个

NOTE: This is automated data that may/may not agree with the official BAM thinking that's found on the daily slides. This data should be used as a guide only.

Houston Pilots: SUN. 3/16/2025



Forecast Discussion

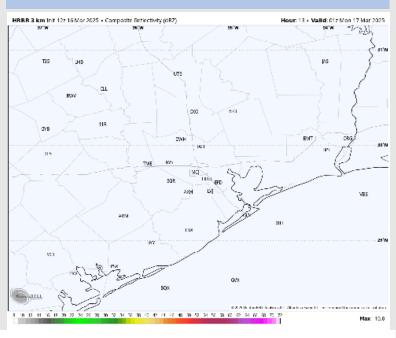
Precip: Favoring dry conditions for the rest of today.

Wind: Winds will be rather variable before settling out of the S/SE by 8PM. N of Morgan's Point: Winds will be at 3 – 8 kts for the rest of today. S of Morgan's Point: Winds will be at 5 – 10 kts throughout the rest of the day.

Low Temps: N of Morgan's Point: Mid 50s F. S of Morgan's Point: Near 60 F.

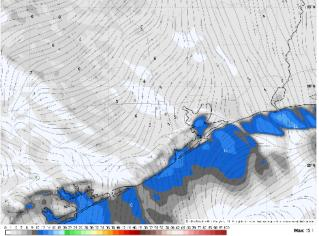
Visibility: No fog concerns favored for today.

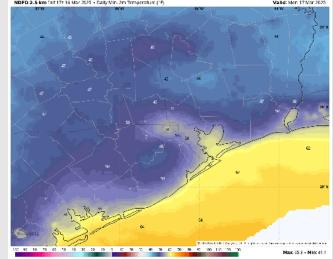
Precip Image: 8 PM CT





Wind Speed 8 PM CT





Low Temps MON AM

Houston Pilots: MON. 3/17/2025



Forecast Discussion

Wind Speed:

11 AM CT

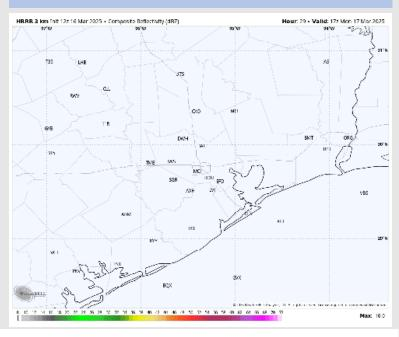
Precip: Favoring dry conditions for Monday.

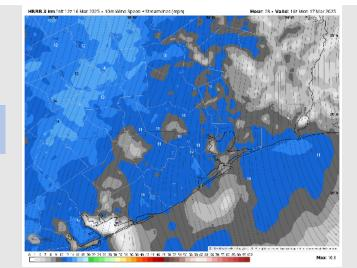
Wind: Winds will be out of the S/SE through Monday. N of Morgan's Point: Winds at 4 – 9 kts throughout the day. S of Morgan's Point: Winds will be at 5 - 10 kts increasing to 8 – 13 kts from 3PM – 10PM. Wind gusts up to 20 kts will be possible for all Stations after 12PM.

High Temps: N of Morgan's Point: Upper 70s F. S of Morgan's Point: Low 70s F.

Visibility: No fog concerns favored for Monday.

Precip Image: 12 PM CT





HEF 2.5 km fat 17:15 Mir 2015 • Dally Mir. 2m Tawpartam (*) HEF 0.2 km fat 17:15 Mir 2015 • Dally Mir. 2m Tawpartam (*) HEF 0.2 km fat 17:15 Mir 2015 • Dally Mir 2m Tawpartam (*) HEF 0.2 km fat 17:15 Mir 2015 • Dally Mir 2m Tawpartam (*) HEF 0.2 km fat 17:15 Mir 2015 • Dally Mir 2m Tawpartam (*) HEF 0.2 km fat 17:15 Mir 2015 • Dally Mir 2m Tawpartam (*) HEF 0.2 km fat 17:15 Mir 2015 • Dally Mir 2m Tawpartam (*) HEF 0.2 km fat 17:15 Mir 2015 • Dally Mir 2m Tawpartam (*) HEF 0.2 km fat 17:15 Mir 2015 • Dally Mir 2m Tawpartam (*) HEF 0.2 km fat 17:15 Mir 2015 • Dally Mir 2m Tawpartam (*) HEF 0.2 km fat 17:15 Mir 2015 • Dally Mir 2m Tawpartam (*) HEF 0.2 km fat 17:15 Mir 2015 • Dally Mir 2m Tawpartam (*) HEF 0.2 km fat 17:15 Mir 2015 • Dally Mir 2m Tawpartam (*) HEF 0.2 km fat 17:15 Mir 2015 • Dally Mir 2m Tawpartam (*) HEF 0.2 km fat 17:15 Mir 2015 • Dally Mir 2m Tawpartam (*) HEF 0.2 km fat 17:15 Mir 2015 • Dally Mir 2m Tawpartam (*) HEF 0.2 km fat 17:15 Mir 2015 • Dally Mir 2m Tawpartam (*) HEF 0.2 km fat 17:15 Mir 2015 • Dally Mir 2m Tawpartam (*) HEF 0.2 km fat 17:15 Mir 2015 • Dally Mir 2m Tawpartam (*) HEF 0.2 km fat 17:15 Mir 2015 • Dally Mir 2m Tawpartam (*) HEF 0.2 km fat 17:15 Mir 2015 • Dally Mir 2m Tawpartam (*) HEF 0.2 km fat 17:15 Mir 2m Tawpartam (*) HEF 0.2 km fat 17:15 Mir 2m Tawpartam (*) HEF 0.2 km fat 17:15 Mir 2m Tawpartam (*) HEF 0.2 km fat 17:15 Mir 2m Tawpartam (*) HEF 0.2 km fat 17:15 Mir 2m Tawpartam (*) HEF 0.2 km fat 17:15 Mir 2m Tawpartam (*) HEF 0.2 km fat 17:15 Mir 2m Tawpartam (*) HEF 0.2 km fat 17:15 Mir 2m Tawpartam (*) HEF 0.2 km fat 17:15 Mir 2m Tawpartam (*) HEF 0.2 km fat 17:15 Mir 2m Tawpartam (*) HEF 0.2 km fat 17:15 Mir 2m Tawpartam (*) HEF 0.2 km fat 17:15 Mir 2m Tawpartam (*) HEF 0.2 km fat 17:15 Mir 2m Tawpartam (*) HEF 0.2 km fat 17:15 Mir 2m Tawpartam (*) HEF 0.2 km fat 17:15 Mir 2m Tawpartam (*) HEF 0.2 km fat 17:15 Mir 2m Tawpartam (*) HEF 0.2 km fat 17:15 Mir 2m Tawpartam (*) HEF 0.2 km fat 17:15 Mir 2m Tawpartam (*) HEF 0.2 km

High Temps Monday

Houston Pilots: TUE. 3/18/2025



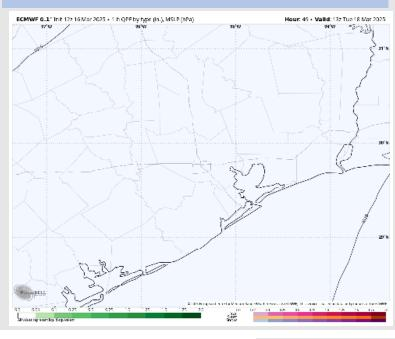
Forecast Discussion

Precip: Favoring dry conditions for Tuesday.

Wind: Winds will be out of the S throughout Tuesday. N of Morgan's Point: Winds will be at 3 – 8 kts through 10 AM before increasing to 10 – 15 kts for the rest of the day. S of Morgan's Point: Winds will be at 15 – 20 kts throughout the day. Gusts up to 25 – 30 kts will be possible at for Stations S of Morgan's Point throughout the day and for Stations N of Morgan's Point after 9 AM.

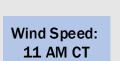
High Temps: N of Morgan's Point: Upper 70s F. S of Morgan's Point: Low to Mid 70s F.

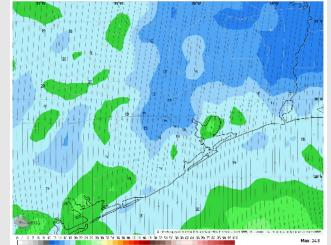
Precip Image: 8 AM CT




Visibility: No visibility concerns for Tuesday.

CMWF 0.11 Init 122 16 Mar 2025 + 10m Wind Socied + Streamlines (mc





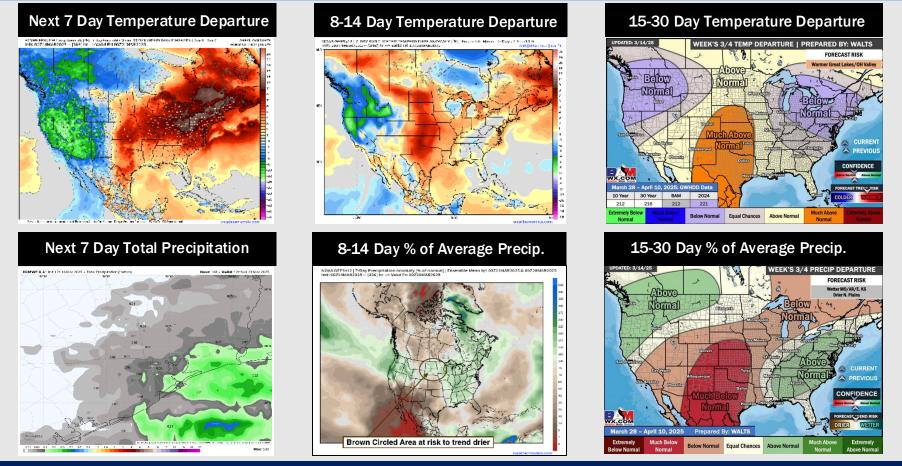
Hour: 52 • Malid: 167 Tue 18 Mar 2/



MAX Wind Gusts

Houston Pilots: 3/16/25





- Temps are expected to be above normal for the next 7 days. Favoring dry conditions with isolated chances arriving mid-week and over the weekend.
- Above normal temps and near normal rainfall are expected for week 2.
- Much above normal temperatures and below normal precipitation chances are expected for the weeks ³/₄ timeframe.