Houston Pilots Forecast Package

Updated: 7:45 PM CT

Saturday, March 1, 2025

Forecaster: John Kemper

Weather Headlines

- Watching for a low-end sea fog risk early SUN AM.
- Dry conditions through the weekend, with the best next shot of rain on Tuesday.
- A low-end risk for severe thunderstorms will exist Tuesday PM.



Current Radar: 7:40 PM CT



As always, please do not hesitate to reach out to us with any forecast questions at (317)-560-8122. Press 1 for forecast questions.

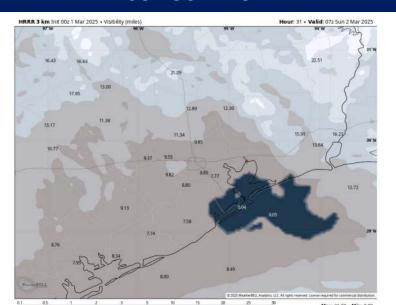
You can also access real-time forecast updates and 24/7 meteorological chat assistance on your <u>Clarity</u> app. Click <u>here</u> for login assistance.

Houston Pilots Visibility Report

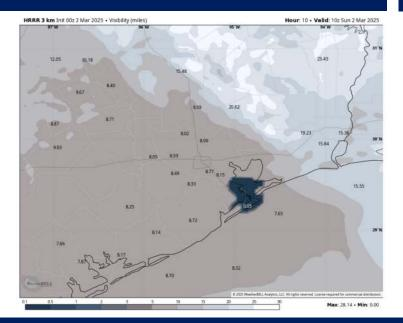





1 AM CST SUN VISIBILITY



4 AM CST SUN VISIBILITY



Confidence



TIMEFRAME THREAT
DISCUSSED

1 AM SUN - 6 AM SUN Low

Stations S of Morgan's Point: Isolated sea fog possible from 1 AM – 6 AM. After 6AM, any remaining fog is expected to clear out, with stations remaining fog free for the rest of the day.

Stations N. of Morgan's Point: No fog concerns are expected

Increasing cloud cover / winds will help to limit fog from becoming more widespread.

Houston Pilots Extended Range Visibility Report





Tuesday 3/4/25

Not favoring any fog risks for Tuesday, although visibilities may be reduced due to downpours.

Wednesday 3/5/25

Not favoring any fog risks for Wednesday

Forecast Confidence

Above Normal Below Normal

Forecast Confidence Above Below

Above Normal

Normal

Unlikely

Unlikely

Unlikely

Thursday 3/6/25

Not favoring any fog risks for Thursday.

Chance for Fog

Tuesday AM

Tuesday PM Unlikely

Wednesday AM

Wednesday PM Unlikely

Thursday AM

Thursday PM Unlikely

Forecast Confidence

Above Normal

Below Normal

Houston Pilots Visibility Chart (miles)





Forecast Confidence

Above Normal Below Normal

Visibility	Sat 1 pm	Sat 2 pm	Sat 3 pm	Sat 4 pm	Sat 5 pm	Sat 6 pm	Sat 7 pm	Sat 8 pm	Sat 9 pm	Sat 10 pm	Sat 11 pm	Sun 12 am	Sun 1 am	Sun 2 am	Sun 3 am	Sun 4 am	Sun 5 am	Sun 6 am	Sun 7 am	Sun 8 am	Sun 9 am	Sun 10 am	Sun 11 am	Sun 12 pm
Houston Pilots N - 610 Bridge	10	10	10	10	10	10	10	10	10	10	10	10	10	10	10	10	10	10	10	10	10	10	10	10
Houston Pilots M - Kinder 1	10	10	10	10	10	10	10	10	10	10	10	10	10	10	10	10	10	10	10	10	10	10	10	10
Houston Pilots L - Greens Bayou	10	10	10	10	10	10	10	10	10	10	10	10	10	10	10	10	10	10	10	10	10	10	10	10
Houston Pilots K - Shell Crude	10	10	10	10	10	10	10	10	10	10	10	10	10	10	10	10	10	10	10	10	10	10	10	10
Houston Pilots J - Lynchburg Ferries	10	10	10	10	10	10	10	10	10	10	10	10	10	10	10	10	10	10	10	10	10	10	10	10
Houston Pilots I - Exxon 3	10	10	10	10	10	10	10	10	10	10	10	10	10	10	10	10	10	10	10	10	10	10	10	10
Houston Pilots H - Morgans Point	10	10	10	10	10	10	10	10	10	10	10	10	10	10	10	10	10	10	10	10	10	10	10	10
Houston Pilots G - 75/76	10	10	10	10	10	10	10	10	10	10	10	10	10	10	10	10	10	10	10	10	10	10	10	10
Houston Pilots F - 63/64	10	10	10	10	10	10	10	10	10	10	10	10	10	10	10	10	10	10	10	10	10	10	10	10
Houston Pilots E - 51/52	10	10	10	10	10	10	10	10	10	10	10	10	10	10	10	10	10	10	10	10	10	10	10	10
Houston Pilots D - 37/38	10	10	10	10	10	10	10	10	10	10	10	10	10	10	10	10	10	10	10	10	10	10	10	10
Houston Pilots C - 25/26	10	10	10	10	10	10	10	10	10	10	10	10	10	10	10	10	10	10	10	9	9	10	10	10
Houston Pilots B - 11/12	10	10	10	10	10	10	10	10	10	10	10	10	10	10	10	10	10	10	10	4.9	4.9	6.9	10	10
Houston Pilots A - 1 & 2 Bravo	10	10	10	10	10	10	10	10	10	10	10	9	10	4.9	2.9	2.9	2.9	3.9	4.9	4.9	4.9	6.9	10	10


NOTE: This is automated data that may/may not agree with the official BAM thinking that's found on the daily slides or special visibility report slides. This data should be used as a guide only

Houston Pilots Wind Chart





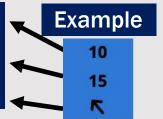
Forecast Confidence



Sustained wind 10 Knots

Gusts 15 Knots

Wind from the SE



Wind	Sat 1 pm	Sat 2 pm	Sat 3 pm	Sat 4 pm	Sat 5 pm	Sat 6 pm	Sat 7 pm	Sat 8 pm	Sat 9 pm	Sat 10 pm	Sat 11 pm	Sun 12 am	Sun 1 am	Sun 2 am	Sun 3 am	Sun 4 am	Sun 5 am	Sun 6 am	Sun 7 am	Sun 8 am	Sun 9 am	Sun 10 am	Sun 11 am	Sun 12 pm
Houston Pilots N - 610 Bridge	8 3	3 7 J	3 8 •	3 8 1⁄2	3 8 K	5 8	5 8 (3 7 K	3 7 K	3 7 ^	3 7 K	3 7 K	3 7 K	3 9 6	5 9 ←	6 12 ←	6 13 ←	6 14 ←	7 15	8 16 ←	8 17 ←	10 20	12 22 K	13 24 K
Houston Pilots M - Kinder 1	3 8 7	3 7 1	3 8 \$	3 8 1⁄2	3 8 K	3 8 4	5 8 (3 7 K	3 7 5	3 7	3 7 5	3 7 K	3 7 K	3 9 ←	5 9 ←	6 12 ←	6 13 ←	6 14 ←	7 15	8 16	8 17 ←	10 20	12 22 K	13 24 K
Houston Pilots L - Greens Bayou	3 8 12	3 7 1	3 8 1	3 8 1⁄2	5 8 K	5 8 4	5 8 (3 7 K	3 7 5	3 7 17	3 7 K	3 7 K	3 7 K	3 9 ←	5 10 ←	6 12 ←	6 13 ←	6 14 ←	7 15 ←	8 16 ←	8 17	10 20	12 22 K	13 24 K
Houston Pilots K - Shell Crude	3 8 V	3 7 1	3 8 ¥	5 8 1	5 8 K	5 8 4	5 8 K	3 7 K	3 7 K	3 7 5	3 7 K	3 7 K	3 7 K	3 9 ←	5 10 ←	6 12 ←	6 13 ←	6 14 ←	7 15	8 16	8 17 (10 20	12 22 K	13 24 K
Houston Pilots J - Lynchburg Ferries	3 8 4	3 7 1	3 8 4	3 8 4	3 8 12	3 8 4	3 7 K	3 7 K	3 7 K	3 7 5	3 7 K	3 7 K	3 7	3 9 ←	5 10 ←	6 12 ←	6 13 ←	6 14 ←	7 15 ←	8 16 ←	8 17 ←	10 20	12 22 K	13 23 K
Houston Pilots I - Exxon 3	3 8 ¥	3 7 J	3 8 4	5 9 K	6 9 ←	6 9	6 9 K	6 8 5	6 8 K	6 8 7	6 8 5	5 8 K	6 8 K	6 9 ←	7 12 ←	8 13 ←	8 14 ←	9 15 ←	10 16 ←	10 16 ←	12 17	13 20	13 22	14 23 K
Houston Pilots H - Morgans Point	3 7 J	3 7 V	3 8 (5 9 K	6 9 K	6 9 5	6 9 5	6 8 7	6 8 K	6 8 17	5 7	5 7 K	5 8	6 9 ←	7 10 ←	8 13 ←	8 14 ←	9 15 ←	10 16 ←	10 16 ←	12 17 ←	13 20	13 21	14 23 K
Houston Pilots G - 75/76	3 8 (3 7 K	3 9 K	5 9 K	6 10 K	6 9	7 10 /5	6 9	6 8 7	6 8 7	6 8 7	6 8 5	6 8 K	7 9 (8 12 ←	9 14 ←	10 15 ←	10 16 ←	12 17 ←	13 18 ←	13 20 ←	14 21 ←	15 23 —	15 24 K
Houston Pilots F - 63/64	3 7 4	3 7 K	3 8 K	5 9 K	6 9 ^	6 9	7 10 5	6 9	6 8 7	6 8 7	6 8	6 8 K	6 8 K	7 9 ←	8 12 ←	9 14 ←	10 15 ←	12 16 ←	13 17 ←	13 18 ←	13 20 ←	14 21	15 23 K	15 24 K
Houston Pilots E - 51/52	3 7 4	3 7 &	3 8 K	5 9 K	6 9	6 9	7 10 4	6 9	6 8 1	6 8	6 8	6 8 K	6 8	6 9 (8 12 ←	9 14 ←	10 15 ←	12 16 ←	13 17 ←	13 20 ←	14 21	14 22 ←	15 23 4	15 24
Houston Pilots D - 37/38	3 7 4	3 7 K	3 8 K	5 8 K	5 9	6 9	6 9	6 9	6 8 1	6 8	6 8	6 8 K	6 8 K	6 9	8 12 ←	9 14 ←	10 15 ←	10 16 ←	13 18 ←	13 20 ←	14 21	14 22 ←	15 23 ←	15 24
Houston Pilots C - 25/26	3 6 1	3 6 12	3 8 ←	5 8 K	5 8	6 9	6 9	6 8 7	6 8 7	6 8	5 7	5 8	6 8 K	6 9	8 12 ←	9 14 ←	10 15 ←	10 16 ←	13 18 ←	13 20 ←	13 21	14 22	15 23 ←	15 24
Houston Pilots B - 11/12	3 6 4	3 6 1⁄2	3 7 K	3 7 K	5 8	6 9	6 8	6 8	5 7	5 8	5 7	5 8	5 8	6 9 ←	7 12 ←	8 14 ←	9 15 ←	10 16 ←	12 17 ←	13 20 ←	13 21	13 21	14 22 ←	15 23
Houston Pilots A - 1 & 2 Bravo	3 6 4	3 5	3 6 ↑	3 7	5 8 1	6 9	6 9 7	6 8 7	6 8 7	6 8 7	6 8 7	6 9 K	6 9	7 10 ←	8 14 ←	10 16 ←	12 17 ←	13 18 ←	14 20 ←	14 21 ←	15 22 ←	15 23 ←	15 24 ←	15 24 ←

NOTE: This is automated data that may/may not agree with the official BAM thinking that's found on the daily slides.

This data should be used as a guide only.

Houston Pilots: SAT. 3/1/2025





Forecast Discussion

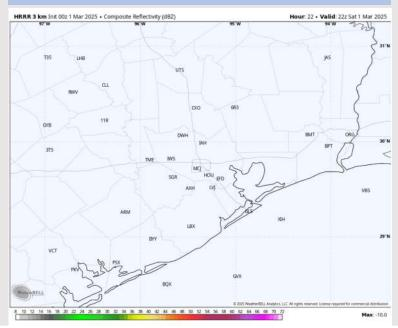
Precip: Favoring dry conditions for the rest of the day today.

Wind: Winds will be out of the S/SW for the rest of the day today. N of Morgan's Point: Winds will be at 2 – 7 kts through the rest of the day today. S of Morgan's Point: Winds will be at 3 – 9 kts the rest of the day today.

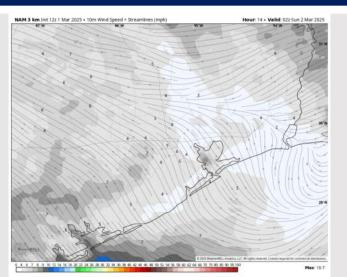
Low Temps: N of Morgan's Point: Upper 50s F. S of Morgan's Point: Lower 60s F.

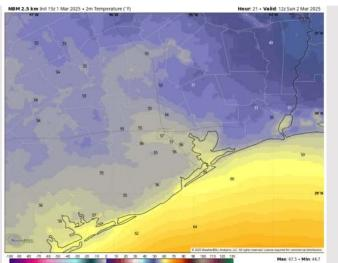
Visibility: Not favoring any fog risks for the rest of the day.

Precip Image: 7 PM CT



Wind Speed 8 PM CT





Low Temps SUN AM

Houston Pilots: SUN. 3/2/2025





Forecast Discussion

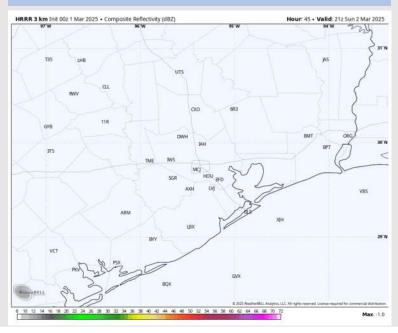
Precip: Favoring dry conditions for Sunday.

Wind: Winds will be out of the SE for the entire day. N of Morgan's Point: Winds will be at 7– 13 kts for the entire day. S of Morgan's Point: Winds will be at 12 – 17 kts throughout the day.

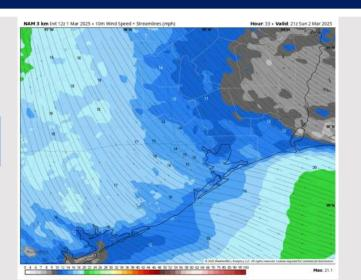
High Temps: N of Morgan's Point: Upper 60s to Lower 70s F. S of Morgan's Point: Lower to 60s F.

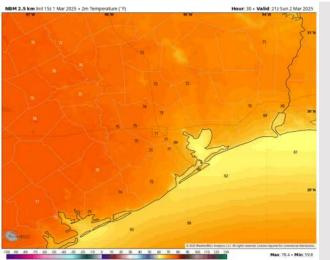
Visibility: Not favoring any fog risks for Sunday.

Precip Image: 3 PM CT



Wind Speed: 3 PM CT





High Temps Sunday

Houston Pilots: Mon. 3/3/2025





Forecast Discussion

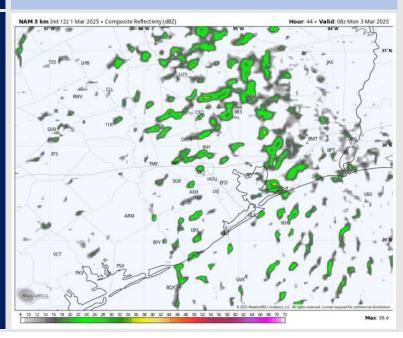
Precip: Isolated (20-30%) light showers 12 AM - 4 PM.

Wind: Winds will be out of the SE for all of Monday. N of Morgan's Point: Winds will be at 5 – 10 kts throughout the PM. S of Morgan's Point: Winds will be at 11 – 17 kts throughout the day. Gusts of 20 – 25 kts will be possible for All Stations throughout the day.

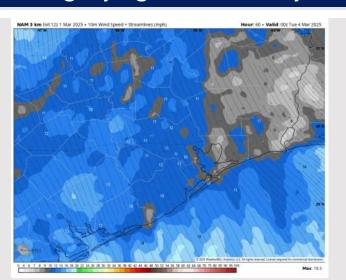
High Temps: N of Morgan's Point: Mid to Upper 70s F. S of Morgan's Point: Mid to Upper 60s F.

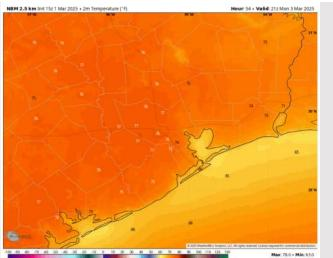
Visibility: Not favoring any fog risks for Monday.

Precip Image: 2 AM CT



Wind Speed: 6 PM CT



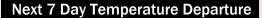


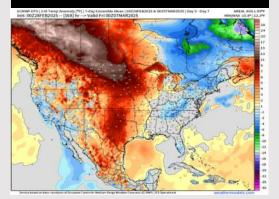
High Temps Monday

Houston Pilots: 3/1/25





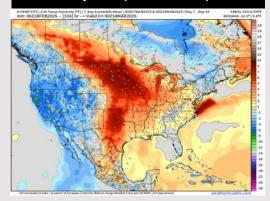




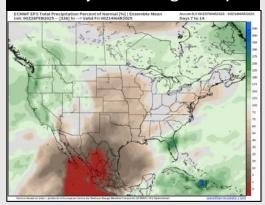
Next 7 Day Total Precipitation



8-14 Day Temperature Departure



8-14 Day % of Average Precip.



15-30 Day Temperature Departure







- Temps are expected to be above normal for the next 7 days. Favoring a drier week overall with scattered rain chances returning early next week.
- > Above normal temps and below normal rainfall are expected for week 2.
- Above normal temperatures and below normal precipitation chances are expected for the weeks ³/₄ timeframe.