# **Houston Pilots Forecast Package**

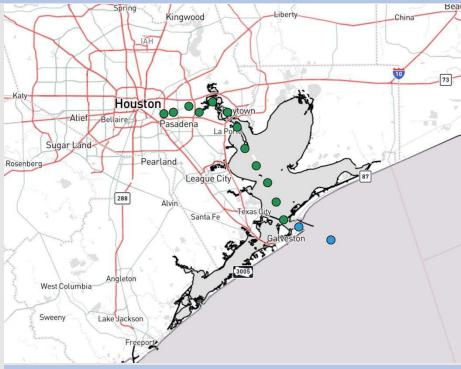
Updated: 1:00 PM CT Friday, November 29, 2024

**Forecaster: Adam Feick** 

# n Feick

# **Weather Headlines**

- > Favoring dry conditions for the weekend.
- Wind gusts of 20 25kts will remain possible in off/on fashion through Saturday AM
- Wave heights of 2'- 4' will be likely for the Boarding Station throughout SAT AM



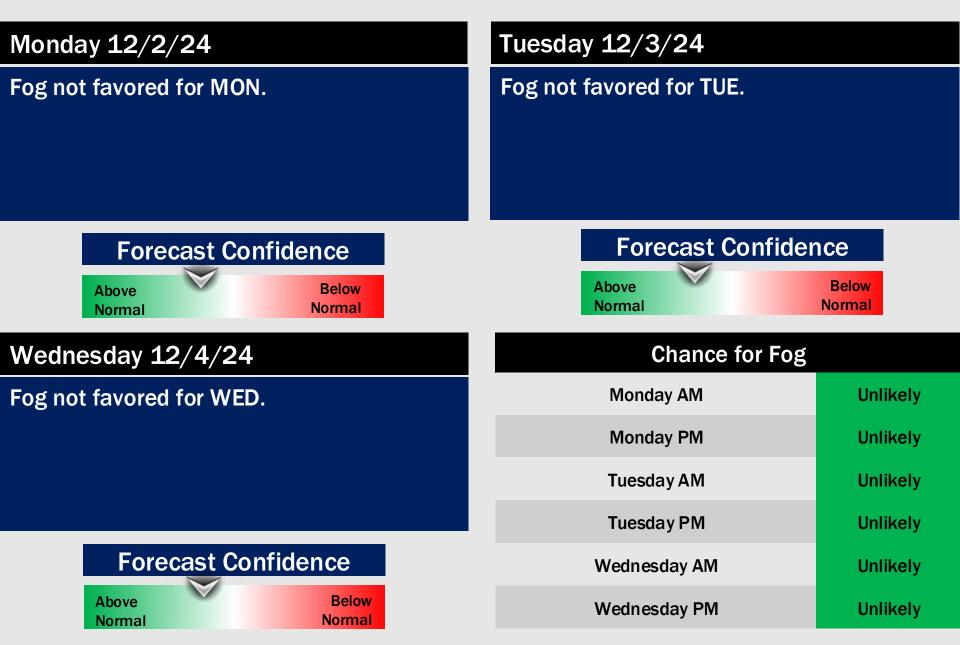
## Current Radar: 12:55 PM CT



As always, please do not hesitate to reach out to us with any forecast questions via the chat option on Clarity or our on-call number, (317)-560-8122 press 1 for forecast questions.

## **Houston Pilots Extended Range Visibility Report**





# Houston Pilots Visibility Chart (miles)



	Forecast Confidence																							
	Above Normal												Below ormal											
Visibility	Fri 2 pm	Fri 3 pm	Fri 4 pm	Fri 5 pm	Fri 6 pm	Fri 7 pm	Fri 8 pm	Fri 9 pm	Fri 10 pm	Fri 11 pm	Sat 12 am	Sat 1 am	Sat 2 am	Sat 3 am	Sat 4 am	Sat 5 am	Sat 6 am	Sat 7 am	Sat 8 am	Sat 9 am	Sat 10 am	Sat 11 am	Sat 12 pm	Sat 1 pm
Houston Pilots N - 610 Bridge	10	10	10	10	10	10	10	10	10	10	10	10	10	10	10	10	10	10	10	10	10	10	10	10
Houston Pilots M - Kinder 1	10	10	10	10	10	10	10	10	10	10	10	10	10	10	10	10	10	10	10	10	10	10	10	10
Houston Pilots L - Greens Bayou	10	10	10	10	10	10	10	10	10	10	10	10	10	10	10	10	10	10	10	10	10	10	10	10
Houston Pilots K - Shell Crude	10	10	10	10	10	10	10	10	10	10	10	10	10	10	10	10	10	10	10	10	10	10	10	10
Houston Pilots J - Lynchburg Ferries	10	10	10	10	10	10	10	10	10	10	10	10	10	10	10	10	10	10	10	10	10	10	10	10
Houston Pilots l - Exxon 3	10	10	10	10	10	10	10	10	10	10	10	10	10	10	10	10	10	10	10	10	10	10	10	10
Houston Pilots H - Morgans Point	10	10	10	10	10	10	10	10	10	10	10	10	10	10	10	10	10	10	10	10	10	10	10	10
Houston Pilots G - 75/76	10	10	10	10	10	10	10	10	10	10	10	10	10	10	10	10	10	10	10	10	10	10	10	10
Houston Pilots F - 63/64	10	10	10	10	10	10	10	10	10	10	10	10	10	10	10	10	10	10	10	10	10	10	10	10
Houston Pilots E - 51/52	10	10	10	10	10	10	10	10	10	10	10	10	10	10	10	10	10	10	10	10	10	10	10	10
Houston Pilots D - 37/38	10	10	10	10	10	10	10	10	10	10	10	10	10	10	10	10	10	10	10	10	10	10	10	10
Houston Pilots C - 25/26	10	10	10	10	10	10	10	10	10	10	10	10	10	10	10	10	10	10	10	10	10	10	10	10
Houston Pilots B - 11/12	10	10	10	10	10	10	10	10	10	10	10	10	10	10	10	10	10	10	10	10	10	10	10	10
Houston Pilots A - 1 & 2 Bravo	10	10	10	10	10	10	10	10	10	10	10	10	10	10	10	10	10	10	10	10	10	10	10	10

NOTE: This is automated data that may/may not agree with the official BAM thinking that's found on the daily slides or special visibility report slides. This data should be used as a guide only

# **Houston Pilots Wind Chart**

																				ade. Sin	nple.	, <u> </u>			
		Forecast Confidence									Sustained win								nots		Example				
	Above Normal					Below Normal					→ →				Gusts 15 Knots Wind from the SE						10 15 K				
Wind	Fri	Fri	Fri	Fri	Fri	Fri	Fri	Fri	Fri	Fri	Sat	Sat	Sat	Sat	Sat	Sat	Sat	Sat	Sat	Sat	Sat	Sat	Sat	Sat	
	2 pm	3 pm	4 pm	5 pm	6 pm	7 pm	8 pm	9 pm	10 pm	11 pm	12 am	1 am	2 am	3 am	4 am	5 am	6 am	7 am	8 am	9 am	10 am	11 am	12 pm	1 pm	
Houston Pilots N - 610 Bridge	10	10	10	10	9	8	8	8	8	8	8	8	8	7	7	7	7	7	7	7	7	7	7	6	
	22	21	21	20	17	15	15	15	15	15	15	15	15	15	15	15	14	14	14	14	14	14	14	13	
	12	⊮∠	√	√	Ľ	12	⊯∠	🖌	⊯∕	<i>K</i>	<i>K</i>	<i>K</i>	4	<b>K</b>	<b>K</b>	K	K	K	K	K	K	4	4	4	
Houston Pilots M - Kinder 1	10	10	10	10	9	8	8	8	8	8	8	8	8	8	7	7	7	7	7	7	7	7	7	7	
	22	21	21	20	17	15	15	15	15	15	15	15	15	15	15	15	14	14	14	14	14	14	14	13	
	√	12	√	√	V	12	12	12	K	<i>K</i>	K	<i>K</i>	4	4	4	K	K	<i>K</i>	K	K	4	4	4	4	
Houston Pilots L - Greens Bayou	10	10	10	10	9	8	8	8	8	8	8	8	8	7	7	7	7	7	7	7	7	7	7	7	
	22	22	21	20	17	15	15	15	15	15	15	15	15	15	15	15	15	14	15	14	14	14	14	13	
	2	✔	√	✔	12	¥	12	12	12	<i>K</i>	<i>K</i>	<i>K</i>	<i>K</i>	4	4	K	K	K	K	K	4	4	4	4	
Houston Pilots K - Shell Crude	10	10	10	10	9	8	8	8	8	8	8	8	8	8	8	7	7	7	7	7	7	7	7	7	
	22	22	21	20	17	15	15	15	15	15	15	16	15	15	15	15	15	15	15	15	14	14	14	13	
	✔	✔	✔	√	¥	12	⊮∠	12	12	<i>K</i>	<i>K</i>	<i>K</i>	<i>K</i>	<i>K</i>	<i>K</i>	&	<i>K</i>	12	12	K	14	<i>K</i>	<del>4</del>	<b>4</b>	
Houston Pilots J - Lynchburg Ferries	12	12	10	10	9	8	8	8	8	8	7	7	7	7	7	7	6	6	7	7	7	7	7	6	
	22	21	21	20	17	15	15	15	15	15	15	15	15	15	15	15	14	14	14	14	14	14	13	13	
	✔	✔	✔	✔	12	⊻	⊮∠	12	Ľ	<i>K</i>	K	<i>K</i>	4	K	K	K	K	<i>K</i>	K	K	K	4	4	&	
Houston Pilots I - Exxon 3	13	13	13	13	13	12	12	13	13	13	13	13	13	13	13	12	12	10	10	10	9	9	8	8	
	22	22	21	21	18	16	16	17	17	17	17	17	17	17	17	16	16	15	15	15	15	15	15	14	
	√	↓	√	√	⊯∠	12	⊮∠	12	4	K	4	K	<i>K</i>	K	<i>K</i>	<i>K</i>	<i>K</i>	K	<i>K</i>	K	K	4	<del>K</del>	4	
Houston Pilots H - Morgans Point	13	13	13	13	13	12	13	13	13	13	14	13	13	13	13	13	12	10	10	10	10	9	9	9	
	22	22	21	21	18	17	17	17	17	18	18	18	18	18	17	17	16	16	16	15	16	16	15	15	
	✔	↓	1	↓	√	¥	12	12	12	K	K	4	4	4	4	K	&	12	12	12	<i>K</i>	4	4	4	
Houston Pilots G - 75/76	14	14	15	15	15	14	14	15	15	16	16	16	16	16	15	15	15	14	13	13	12	10	10	9	
	23	23	23	22	21	20	20	21	21	22	22	22	22	22	21	21	20	20	18	18	17	17	17	16	
	12	12	⊮∠	⊮	2	12	⊮	2	4	4	K	4	&	&	4	4	*	K	K	K	K	4	K	<b>K</b>	
Houston Pilots F - 63/64	15	15	15	15	15	14	15	15	16	17	17	17	17	17	16	15	15	15	14	13	13	10	10	9	
	24	23	23	22	21	20	21	22	22	23	23	23	23	22	22	21	21	20	20	18	17	17	17	16	
	⊮	12	2	2	2	⊮∠	🖌	2	لا	K	K	🖌	4	K	<b>4</b>	4	4	14	14	<i>K</i>	K	4	4	<i>K</i>	
Houston Pilots E - 51/52	15	15	15	15	15	15	15	16	16	17	17	17	17	16	15	15	15	14	14	13	13	12	10	10	
	24	24	23	22	22	21	21	22	22	23	23	23	23	22	22	21	21	20	20	18	17	17	17	16	
	√	√	√	↓	⊮	⊮∠	🖌	⊮	⊮	K	K	🖌	K	🖌	K	K	K	14	🖌	K	K	4	4	&	
Houston Pilots D - 37/38	16	16	15	15	15	15	15	16	16	17	17	17	17	16	15	15	15	14	13	13	13	12	10	10	
	24	24	23	22	22	21	22	23	23	23	23	23	23	22	21	21	21	20	18	18	17	17	17	16	
	✔	√	√	⊮	⊮	⊮	12	⊮	⊮	14	14	🖌	14	🖌	🖌	K	🖌	🖌	K	K	K	<i>K</i>	4	4	
Houston Pilots C - 25/26	16	16	15	15	15	15	15	16	16	16	16	16	16	15	15	15	14	13	13	13	12	12	10	10	
	24	24	24	22	22	22	22	23	23	24	24	23	23	22	21	21	20	20	18	18	17	17	17	17	
	✔	✔	✔	✔	⊮	⊮∠	2	2	⊮∕	🖌	🖌	🖌	14	🖌	🖌	K	&	K	K	K	K	4	4	4	
Houston Pilots B - 11/12	16	16	15	15	15	14	15	15	15	15	15	15	15	14	14	13	13	13	12	12	10	10	10	10	
	24	24	23	22	22	22	22	23	23	23	23	23	23	22	21	21	20	18	18	17	17	17	17	16	
	✔	√	√	⊮	⊮	⊮∠	⊮∠	2	4	⊮∕	K	K	K	&	&	4	4	4	&	4	4	4	←	←	
Houston Pilots A - 1 & 2 Bravo	17	17	17	17	17	17	17	17	18	18	18	17	17	17	16	15	15	14	14	13	13	12	12	10	
	26	25	25	25	25	24	24	24	25	25	24	24	24	24	23	22	21	20	20	18	17	17	17	17	
	12	12	⊯	⊮	12	1⁄2	⊮	12	12	1	14	K	4	4	€	4	4	4	←	←	←	←	←	4	

NOTE: This is automated data that may/may not agree with the official BAM thinking that's found on the daily slides. This data should be used as a guide only.

# Houston Pilots: FRI. 11/29/2024



### **Forecast Discussion**

### Precip Image: 4 PM CT

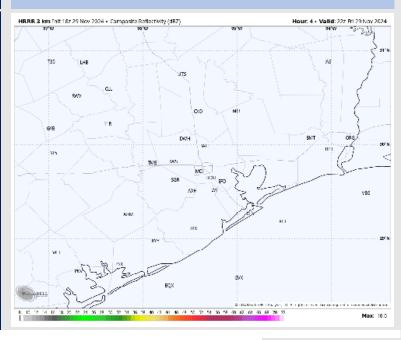
**Precip:** Favoring dry conditions for the rest of the day.

Wind: Winds will be out of the NE throughout the day today. N of Morgan's Point: Winds will be at 5 - 10 kts for the entire day. S of Morgan's Point: Winds at 14 - 19 kts throughout the day today. A few gusts S of Morgan's Point of 20 - 25 kts will be possible through midnight.

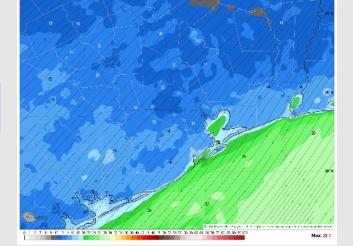
Low Temps: N of Morgan's Point: Upper 40s F. S of Morgan's Point: Mid 50s F.

Visibility: No visibility concerns for the rest of the day.

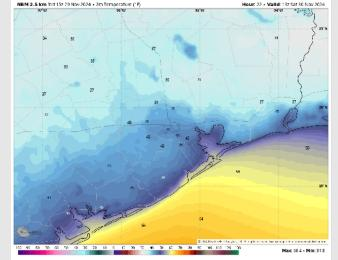
RR 3 km Init 007 29 Nov 2024 • 10m Wind Speed + Stmamlines (mp



Wind Speed: 12 PM CT



Hour: 18 • Valid: 187 Fri 29 Nov 202



#### Low Temps SAT AM

# Houston Pilots: SAT. 11/30/2024



### **Forecast Discussion**

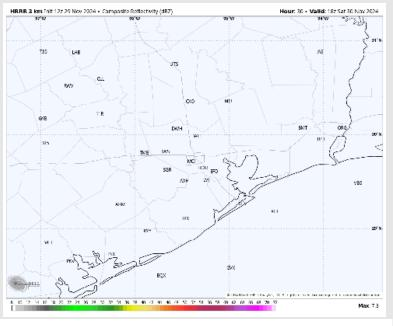
### Precip Image: 12 PM CT

**Precip:** Favoring dry conditions for the day on Saturday.

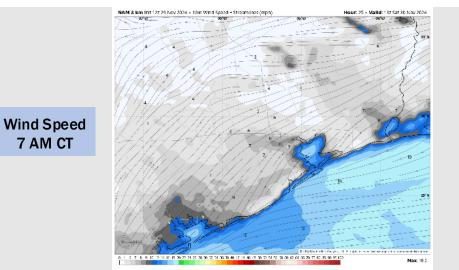
Wind: Winds will be out of the NE through noon before rotating clockwise from the SE until 6 PM before shifting to out of the E for the rest of the day. N of Morgan's Point: Winds will be at 3-8 kts throughout the day. S of Morgan's Point: Winds will be at 10 - 15 kts through noon before weakening to 4 - 9 kts for the remainder of Saturday.

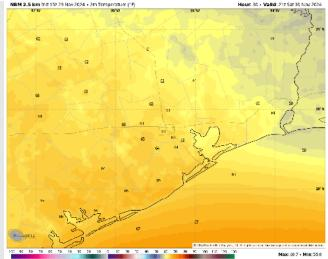
High Temps: N of Morgan's Point: Lower 60s F. S of Morgan's Point: Low 60s F.

Visibility: No fog concerns for Saturday.



visibility. No log concerns for Saturday





High Temps Saturday

# Houston Pilots: SUN. 12/1/2024



### **Forecast Discussion**

**Precip:** Favoring dry conditions for the day Sunday.

Wind: Winds will be out of the NE throughout the day on Sunday. N of Morgan's Point: Winds will be at 2 - 7 kts throughout the day on Sunday. S of Morgan's Point: Winds will be at 7 - 13 kts throughout the day on Sunday.

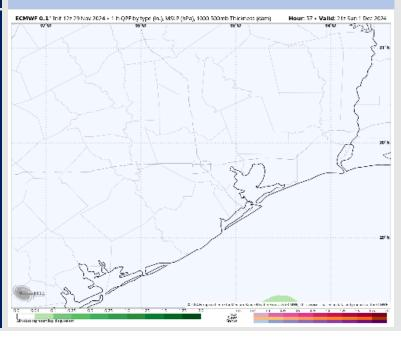
High Temps: N of Morgan's Point: Upper 60s F. S of Morgan's Point: Mid 60s F.

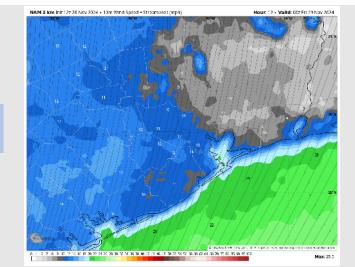
### Visibility: No visibility concerns for Sunday.

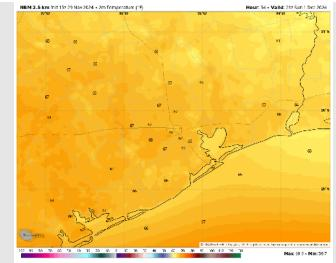
Wind Speed:

**7 PM CT** 

### Precip Image: 3 PM CT



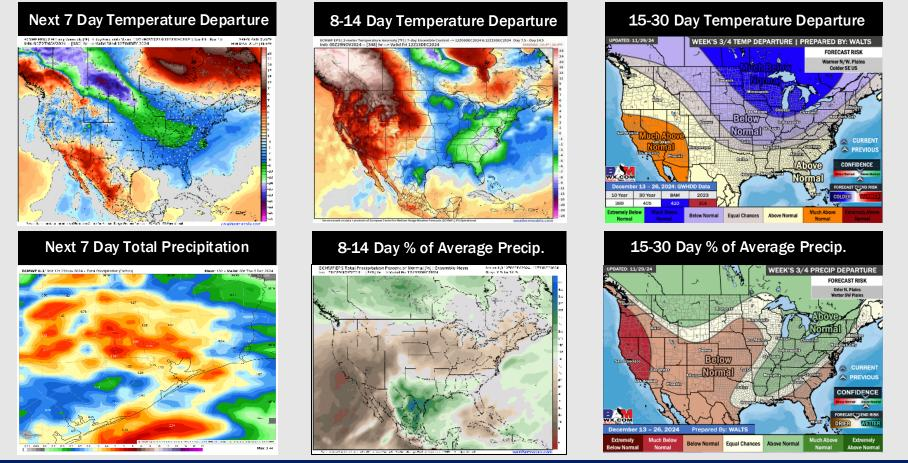




#### High Temps Sunday

# Houston Pilots: 11/29/24





- Temps are expected to be slightly below normal for the week 1 timeframe. Dry conditions favored to start the week 1 timeframe with rain chances arriving during the middle of next week.
- > Below normal temperatures are favored for week 2. Favoring above normal rainfall week 2.
- Slightly above normal temperatures and near normal precipitation chances are expected for the weeks <sup>3</sup>/<sub>4</sub> timeframe.