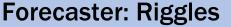
# **Houston Pilots Forecast Package**

Updated: 10:45 PM CT

Saturday, August 17, 2024



### **Weather Headlines**

- Favoring dry conditions over the next72 hours.
- Expecting winds to stay pretty calm the next few days.
- Not favoring any fog risks over the next few days.
- High temperatures expected to reach into the 100s over the next few days.



**Current Radar: 10:40 PM CT** 



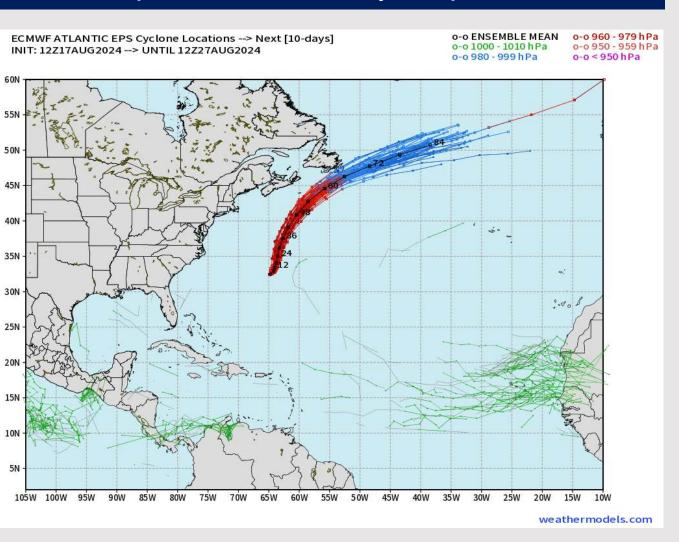
As always, please do not hesitate to reach out to us with any forecast questions via the chat option on Clarity or our on-call number, (317)-560-8122 press 1 for forecast questions.

## **Houston Pilots Tropical Update**





#### **European Model Next 10 Days - Tropical Tracks**



Hurricane Ernesto will remain E of US mainland. Not favoring any threats in the Gulf of Mexico through at least the next 7 days.

Long Range
Forecasts continue
to support an uptick
in activity towards
end of August and
into September.

### Houston Pilots Visibility Chart (miles)





### **Forecast Confidence**

Above Normal

Below Normal

Normal											No	orma												
Visibility	Sun 12 am	Sun 1 am	Sun 2 am	Sun 3 am	Sun 4 am	Sun 5 am	Sun 6 am	Sun 7 am	Sun 8 am	Sun 9 am	Sun 10 am	Sun 11 am	Sun 12 pm	Sun 1 pm	Sun 2 pm	Sun 3 pm	Sun 4 pm	Sun 5 pm	Sun 6 pm	Sun 7 pm	Sun 8 pm	Sun 9 pm	Sun 10 pm	Sun 11 pm
Houston Pilots N - 610 Bridge	10.1	10.1	10.1	10.1	10.1	10.1	10.1	10.1	10.1	10.1	10.1	10.1	10.1	10.1	10.1	10.1	10.1	10.1	10.1	10.1	10.1	10.1	10.1	10.1
Houston Pilots M - Kinder 1	10.1	10.1	10.1	10.1	10.1	10.1	10.1	10.1	10.1	10.1	10.1	10.1	10.1	10.1	10.1	10.1	10.1	10.1	10.1	10.1	10.1	10.1	10.1	10.1
Houston Pilots L - Greens Bayou	10.1	10.1	10.1	10.1	10.1	10.1	10.1	10.1	10.1	10.1	10.1	10.1	10.1	10.1	10.1	10.1	10.1	10.1	10.1	10.1	10.1	10.1	10.1	10.1
Houston Pilots K - Shell Crude	10.1	10.1	10.1	10.1	10.1	10.1	10.1	10.1	10.1	10.1	10.1	10.1	10.1	10.1	10.1	10.1	10.1	10.1	10.1	10.1	10.1	10.1	10.1	10.1
Houston Pilots J - Lynchburg Ferries	10.1	10.1	10.1	10.1	10.1	10.1	10.1	10.1	10.1	10.1	10.1	10.1	10.1	10.1	10.1	10.1	10.1	10.1	10.1	10.1	10.1	10.1	10.1	10.1
Houston Pilots I - Exxon 3	10.1	10.1	10.1	10.1	10.1	10.1	10.1	10.1	10.1	10.1	10.1	10.1	10.1	10.1	10.1	10.1	10.1	10.1	10.1	10.1	10.1	10.1	10.1	10.1
Houston Pilots H - Morgans Point	10.1	10.1	10.1	10.1	10.1	10.1	10.1	10.1	10.1	10.1	10.1	10.1	10.1	10.1	10.1	10.1	10.1	10.1	10.1	10.1	10.1	10.1	10.1	10.1
Houston Pilots G - 75/76	10.1	10.1	10.1	10.1	10.1	10.1	10.1	10.1	10.1	10.1	10.1	10.1	10.1	10.1	10.1	10.1	10.1	10.1	10.1	10.1	10.1	10.1	10.1	12
Houston Pilots F - 63/64	10.1	10.1	10.1	10.1	10.1	10.1	10.1	10.1	10.1	10.1	10.1	10.1	10.1	10.1	10.1	10.1	10.1	10.1	10.1	10.1	10.1	10.1	10.1	12
Houston Pilots E - 51/52	10.1	10.1	10.1	10.1	10.1	10.1	10.1	10.1	10.1	10.1	10.1	10.1	10.1	10.1	10.1	10.1	10.1	10.1	10.1	10.1	10.1	10.1	10.1	12
Houston Pilots D - 37/38	10.1	10.1	10.1	10.1	10.1	10.1	10.1	10.1	10.1	10.1	10.1	10.1	10.1	10.1	10.1	10.1	10.1	10.1	10.1	10.1	10.1	10.1	10.1	12
Houston Pilots C - 25/26	10.1	10.1	10.1	10.1	10.1	10.1	10.1	10.1	10.1	10.1	10.1	10.1	10.1	10.1	10.1	10.1	10.1	10.1	10.1	10.1	10.1	10.1	10.1	12
Houston Pilots B - 11/12	10.1	10.1	10.1	10.1	10.1	10.1	10.1	10.1	10.1	10.1	10.1	10.1	10.1	10.1	10.1	10.1	10.1	10.1	10.1	10.1	10.1	10.1	10.1	12
Houston Pilots A - 1 & 2 Bravo	10.1	10.1	10.1	10.1	10.1	10.1	10.1	10.1	10.1	10.1	10.1	10.1	10.1	10.1	10.1	10.1	10.1	10.1	10.1	10.1	10.1	10.1	10.1	12
NOTE: This is a	ıtors	otoo	1 464	o the	o+ 150	OV / *	<b>200</b> 1	not c	- Guo	:4	h +h.	٠ - دد	iaial	DAN	/ +b:	مادات	~ +b ~	£	011104	4 010	<b>+</b> b 4	ران م	مانط	

NOTE: This is automated data that may/may not agree with the official BAM thinking that's found on the daily slides or special visibility report slides. This data should be used as a guide only

### **Houston Pilots Wind Chart**







Above Normal

Below Normal 7

**Sustained wind 10 Knots** 

**Gusts 15 Knots** 

Wind from the SE

Example

10

15

K

Wind	Sun 12 am	Sun 1 am	Sun 2 am	Sun 3 am	Sun 4 am	Sun 5 am	Sun 6 am	Sun 7 am	Sun 8 am	Sun 9 am	Sun 10 am	Sun 11 am	Sun 12 pm	Sun 1 pm	Sun 2 pm	Sun 3 pm	Sun 4 pm	Sun 5 pm	Sun 6 pm	Sun 7 pm	Sun 8 pm	Sun 9 pm	Sun 10 pm	Sun 11 pm
Houston Pilots N - 610 Bridge	5	3	3	3	2	2	2	1	1	1	1	1	1	2	3	3	5	6	6	6	6	6	6	5
	9	8	8	7	6	6	5	5	5	5	5	5	5	6	7	8	9	10	10	12	12	10	10	9
	1	1	7	1	7	7	7	7	7	7	<b>→</b>	7	<b>→</b>	K	K	K	K	K	κ,	~	1	1	1	7
Houston Pilots M - Kinder 1	5	3	3	3	2	2	2	1	1	1	1	1	2	2	3	3	5	6	6	6	6	6	6	5
	9 1	Ť	*	ŕ	7	7	7	5	3	5	÷	3	5	K	K	Ř	9 K	10 K	10	12	12	10	10 1	7
Houston Pilots L - Greens Bayou	3	3	3	3	2	2	2	1	1	1	1	1	2	2	3	3	5	6	6	6	6	6	5	5
	9	8	7	6	6	6	5	5	5	5	5	5	5	7	7	8	9	10	10	12	12	10	10	9
	1	1	1	1	7	7	7	+	7	×	>	<b>→</b>	74	K	+	K	K	K	κ.	~	7	1	1	7
	3	3	3	3	2	2	2	1	1	1	1	1	2	2	3	3	5	6	6	6	6	6	5	5
Houston Pilots K - Shell Crude	9	8	7	6	6	5	5	5	5	5	5	5	6	7	7	8	9	10	10	12	12	10	10	9
	1	1	7	7	7	7	7	<b>→</b>	7	×	7	7	×	K	+	K	K	K	K	~	1	1	1	7
House Bilets I Clarech Lange Foreign	3	3	3	2	2	2	1	1	1	1	1	1	1	2	2	3	5	6	6	6	6	5	5	3
Houston Pilots J - Lynchburg Ferries	9 1	8	7	6	5 7	5 71	5 	5 ->	5	5 <b>Y</b>	5	5 →	5 *\mathref{\begin{array}{cccccccccccccccccccccccccccccccccccc	.,	7	7	8 K	10	10	12	12	9 ↑	10 1	9
Houston Pilots I - Exxon 3	8	7	7	6	6	6	5	3	3	3	2	3	2	3	3	6	7	8	8	8	8	2	8	8
	12	10	10	9	8	7	7	6	6	5	5	6	6	7	9	10	12	13	13	13	13	12	13	12
	1	1	1	1	7	7	7	7	4	4	<b>→</b>	A	1	K	K	ĸ	K	K	~	7	1	1	1	7
Houston Pilots H - Morgans Point	8	7	7	6	6	6	5	3	3	3	3	3	2	3	5	6	7	8	8	8	8	8	8	8
	12	10	10	9	8	7	7	6	6	6	5	6	6	7	9	10	12	13	13	13	13	12	13	12
	1	1	1	1	7	7	7	+	7	×	×	7	K	K	K	κ.	K	~	~	7	1	1	7	7
	8	8	8	7	7	6	6	6	5	3	3	3	3	3	5	6	6	7	8	8	8	8	8	8
Houston Pilots G - 75/76	13	12	12	10	9	9	8	7	7	6	6	7	6	7	9	10	12	13	13	14	13	12	13	12
×-	1	1	1	T	1	7	7	7	7	<b>→</b>	4	7	K	K	K	K	K	~	7	1	1	1	7	7
Houston Pilots F - 63/64	13	8	8	8	7	6	6	7	5	7	3	3	2	3	3	6	6	7	8	8	8	8	8	8 12
Houston Friots F - 03/04	13	12	12	10	7	7	7	7	'n	<b>→</b>	3	<i>'</i>	-6 -J.	+	ě.	K	10	12	12	13	13	12	13	7
3	8	8	8	8	7	6	6	5	5	3	3	3	3	3	3	5	6	7	7	8	R	8	8	8
Houston Pilots E - 51/52	13	12	12	10	9	9	8	7	7	6	6	6	6	7	8	8	9	10	12	12	13	12	12	12
	7	7	1	1	1	1	7	7	7	7	<b>→</b>	4	1	K	+	K	K	K	7	1	1	1	1	7
	8	8	8	8	7	6	6	6	5	3	3	3	3	3	3	3	5	6	7	7	7	7	8	8
Houston Pilots D - 37/38	13	12	12	10	10	9	8	7	7	6	6	6	6	7	8	8	9	10	10	12	12	10	12	10
	1	~	1	1	1	1	7	7	7	7	<b>→</b>	7	4	K	K	K		~	7	1	1	1	1	7
II Pil	8	8	8	7	7	6	6	5	5	3	3	3	3	3	3	3	5	6	6	7	7	7	7	7
Houston Pilots C - 25/26	12	12	12	10	10	9	8	7	7	6 71	6	6	6	7	8	8	8 K	9	10	10	12	10	10	10
8	7	7	7	6	6	6	5	5	7	3	3	3	3	3	-	5	5	-	6	1	6	6	6	6
Houston Pilots B - 11/12	12	12	12	10	10	9	8	7	6	6	6	6	6	7	8	8	8	9	9	10	10	9	10	10
	7	7	7	1	1	1	7	7	7	7	7	, K	ž	k	4	ĸ	κ.	ĸ	4	1	<b>T</b>	7	7	7
	8	8	8	8	8	7	6	6	5	3	3	3	3	3	3	3	5	6	6	6	6	7	7	8
Houston Pilots A - 1 & 2 Bravo	13	13	14	13	12	10	9	8	7	7	6	7	6	7	7	7	7	9	9	10	10	9	12	10
	K	~	*	4	4	1	4	4	1	4	1	7	+	4	*	K	~	*	4	*	4	1	1	7

NOTE: This is automated data that may/may not agree with the official BAM thinking that's found on the daily slides.

This data should be used as a guide only.

# Houston Pilots: SUN. 8/18/2024





### **Forecast Discussion**

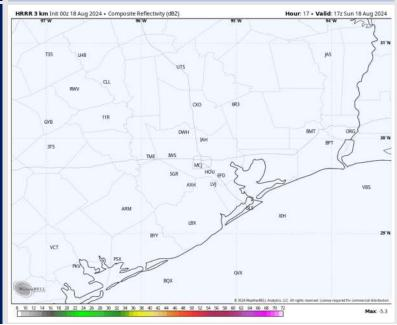
**Precip:** Favoring dry conditions for today.

Wind: Winds will generally start out of the SW and shift clockwise through 4PM, before then settling out of the S. N of Morgan's Point: Winds will be at 2 – 7 kts for the whole day. S of Morgan's Point: Winds will be at 4 – 9 kts through 4AM, before decreasing to 2-7 kts through 4 PM. Winds return to 4 – 9 kts after that time.

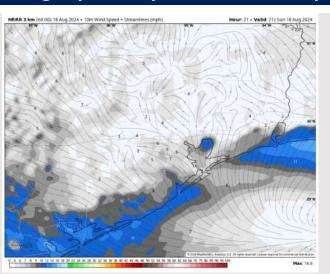
High Temps: N of Morgan's Point: Low 100s F. S of Morgan's Point: Upper 80s / Low 90s F.

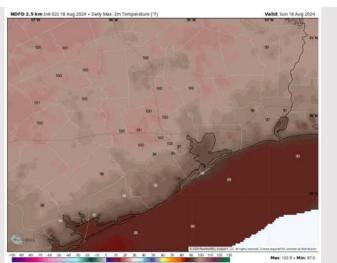
**Visibility:** Not favoring any visibility concerns for today.

### Precip Image: 12 PM CT



Wind Speed: 4 PM CT





High Temps Today

# Houston Pilots: Mon. 8/19/2024





### **Forecast Discussion**

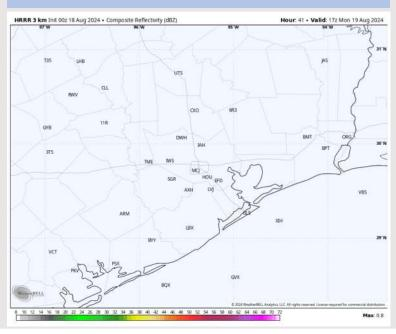
**Precip:** Favoring dry conditions for Monday.

Wind: Winds out of the SW will gradually rotate clockwise out of the NW through 12 PM, becoming variable after that time. N of Morgan's Point: Winds at 3-8 kts through the entire day. S of Morgan's Point: Winds at 5-10kts throughout Monday.

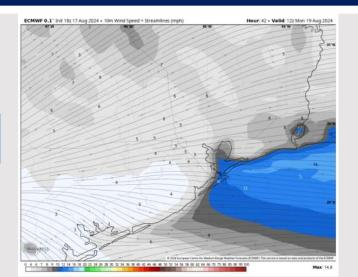
High Temps: N of Morgan's Point: Low 100s F. S of Morgan's Point: Mid 90s F.

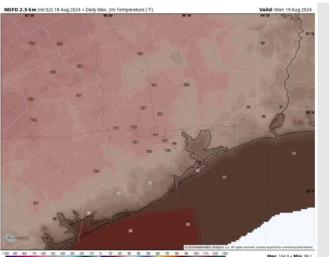
Visibility: Not anticipating any visibility concerns for Monday.

### Precip Image: 12 PM CT



Wind Speed: 7 AM CT





High Temps Monday

## Houston Pilots: TUE. 8/20/2024





### **Forecast Discussion**

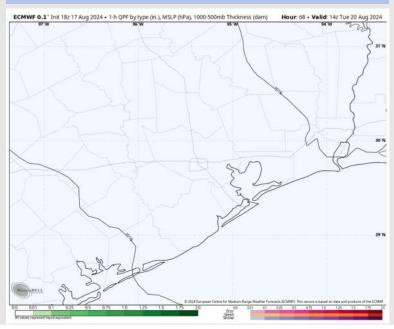
**Precip:** Dry conditions favored throughout the day Tuesday.

Wind: Winds out of the SW will rotate clockwise out of the NW by 12 PM. Winds then become variable through 3 PM and settle back out of the SW after that time. N of Morgan's Point: Winds at 3 – 8 kts throughout Tuesday. S of Morgan's Point: Winds at 7 - 12 kts throughout the day Tuesday.

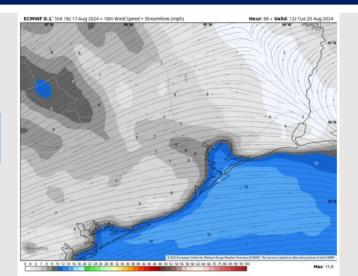
High Temps: N of Morgan's Point: Near 100 F. S of Morgan's Point: Mid 90s F.

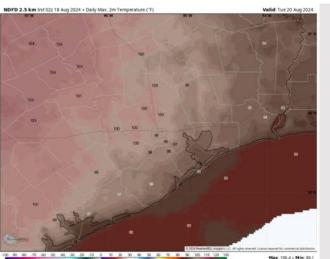
Visibility: Not anticipating any visibility concerns for this PM.

#### **Precip Image: 9 AM CT**



Wind Speed 7 AM CT





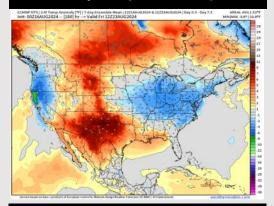
High Temps Tuesday

## Houston Pilots: 8/18/24

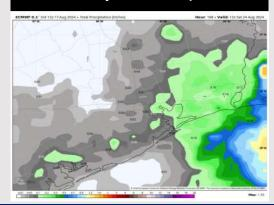




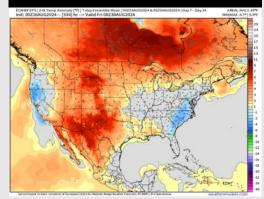
#### **Next 7 Day Temperature Departure**



**Next 7 Day Total Precipitation** 



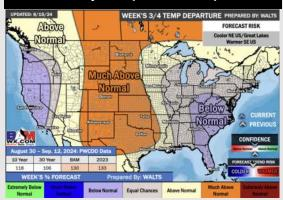
**8-14** Day Temperature Departure



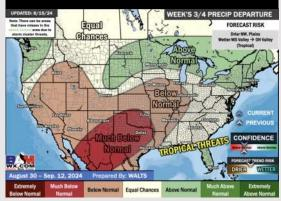
8-14 Day % of Average Precip.



#### **15-30 Day Temperature Departure**



#### 15-30 Day % of Average Precip.



- ➤ Temps are expected to be above normal for the week 1 timeframe. Expecting a generally drier week with scattered rain chances throughout the week.
- Above average temperatures and below normal precipitation chances are favored for the week 2 timeframe.
- ➤ Near normal temperatures and below average precipitation chances are expected for the weeks ¾ timeframe. As we approach late August & going into September, Atlantic tropical activity looks to ramp up. We will be monitoring closely and providing updates as needed.

# **Houston Pilots Tropical Update**





