Houston Pilots Forecast Package

Updated: 2:25 PM CT

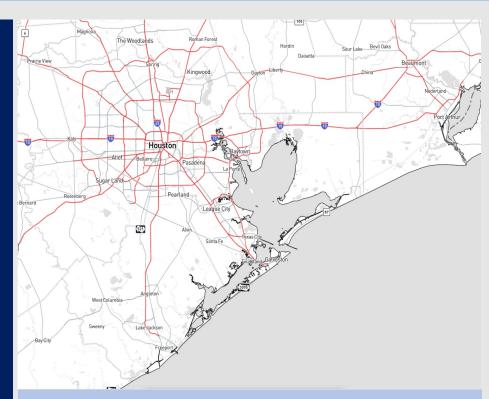
Monday, November 6, 2023

Forecaster: Jonathan Kipper



Weather Headlines

- A drier pattern will be in store for the start of the week, with rain working in late week.
- Winds expected to remain fairly calm the next couple of days with speeds seldom exceeding 15 kts.
- A cold front moves through the area Friday. Expect gusty winds late Fri, Sat & Sun (more specific details as we get a bit closer).
- No tropical concerns on the horizon.



Radar/NWS Alerts: 2:15 PM CT



As always, please do not hesitate to reach out to us with any forecast questions via the chat option on the Weather Porthole or our on-call number, (317)-560-8122 press 1 for forecast questions.

Houston Pilots Extended Range Visibility Report





Unlikely

Thursday 11/9/23

Not anticipating any visibility concerns on Thursday.

Friday 11/10/23

Not anticipating any fog concerns on Friday, however rain could reduce visibility to a few miles.

Forecast Confidence

Above Below Normal Normal

Forecast Confidence

Above Below Normal Normal

Saturday 11/11/23

Not anticipating any visibility concerns on Saturday.

Chance for Fog

Thursday AM

Thursday PM Unlikely
Friday AM Unlikely
Friday PM Unlikely

Forecast Confidence

Above Below Normal Normal

Saturday AM Unlikely

Saturday PM Unlikely

Houston Pilots Visibility Chart (miles)





Forecast Confidence



Below Normal

Time	Mon 1pm		Mon 3pm	Mon 4pm	Mon 5pm	Mon 6pm	Mon 7pm	Mon 8pm	Mon 9pm	Mon 10pm	Mon 11pm	Tue 12am	Tue 1am	Tue 2am	Tue 3am	Tue 4am	Tue 5am	Tue 6am	Tue 7am	Tue 8am	Tue 9am	Tue 10am	Tue 11am	Tue 12pm	Tue 1pm	Tue 2pm	Tue 3pm	Tue 4pm	Tue 5pm	Tue 6pm	Tue 7pm	Tue 8pm	Tue 9pm	Tue 10pm	Tue 11pm	Wed 12am
610 Bridge	10	10	10	10	10	10	10	10	10	10	10	10	10	10	7	7	6	6	6	7	10	10	10	10	10	10	10	10	10	10	10	10	10	10	10	10
Kinder 1	10	10	10	10	10	10	10	10	10	10	10	10	10	10	7	7	7	7	6	7	10	10	10	10	10	10	10	10	10	10	10	10	10	10	10	10
Greens Bayou	10	10	10	10	10	10	10	10	10	10	10	10	10	10	8	7	7	7	7	8	10	10	10	10	10	10	10	10	10	10	10	10	10	10	10	10
Shell Crude	10	10	10	10	10	10	10	10	10	10	10	10	10	10	9	8	8	8	8	8	10	10	10	10	10	10	10	10	10	10	10	10	10	10	10	10
Lynchburg Ferries	10	10	10	10	10	10	10	10	10	10	10	10	10	10	9	8	8	8	8	8	10	10	10	10	10	10	10	10	10	10	10	10	10	10	10	10
Exxon 3	10	10	10	10	10	10	10	10	10	10	10	10	10	10	9	9	8	8	8	8	10	10	10	10	10	10	10	10	10	10	10	10	10	10	10	10
Morgans Point	10	10	10	10	10	10	10	10	10	10	10	10	10	10	9	9	8	8	8	8	10	10	10	10	10	10	10	10	10	10	10	10	10	10	10	10
75/76	10	10	10	10	10	10	10	10	10	10	10	10	10	10	9	9	8	8	8	9	10	10	10	10	10	10	10	10	10	10	10	10	10	10	10	10
63/64	10	10	10	10	10	10	10	10	10	10	10	10	10	10	9	10	8	10	8	10	10	10	10	10	10	10	10	10	10	10	10	10	10	10	10	10
51/52	10	10	10	10	10	10	10	10	10	10	10	10	10	10	9	10	10	10	8	10	10	10	10	10	10	10	10	10	10	10	10	10	10	10	10	10
37/38	10	10	10	10	10	10	10	10	10	10	10	10	10	10	10	10	10	10	10	10	10	10	10	10	10	10	10	10	10	10	10	10	10	10	10	10
25/26	10	10	10	10	10	10	10	10	10	10	10	10	10	10	10	10	10	10	10	10	10	10	10	10	10	10	10	10	10	10	10	10	10	10	10	10
11/12	10	10	10	10	10	10	10	10	10	10	10	10	10	10	10	10	10	10	10	10	10	10	10	10	10	10	10	10	10	10	10	10	10	10	10	10
1 & 2 Bravo	10	10	10	10	10	10	10	10	10	10	10	10	10	10	10	10	9	9	9	9	9	9	9	9	10	10	10	10	10	10	10	10	10	10	10	10

NOTE: This is automated data that may/may not agree with the official BAM thinking that's found on the daily slides or special visibility report slides. This data should be used as a guide only

Houston Pilots Wind Chart







Sustained wind 13 Knots

Gusts 18 Knots

WS: 13

G:18

N

Time Knots	Mon 1pm	Mon 2pm	Mon 3pm	Mon 4pm	Mon 5pm	Mon 6pm	Mon 7pm	Mon 8pm	Mon 9pm	Mon 10pm	Mon 11pm	Tue 12am	Tue 1am	Tue 2am	Tue 3am	Tue 4am	Tue 5am	Tue 6am	Tue 7am	Tue 8am	Tue 9am	Tue 10am	Tue 11am	Tue 12pm	Tue 1pm	Tue 2pm	Tue 3pm	Tue 4pm	Tue 5pm	Tue 6pm	Tue 7pm	Tue 8pm	Tue 9pm	Tue 10pm		Wed 12am
610 Bridge	7 10 SSW	7 10 S	7 9 S	7 10 S	6 11 S	6 14 S	5 12 S	5 12 S	4 10 S	4 11 S	3 10 S	4 12 S	3 11 S	2 10 S	3 10 S	4 6 S	4 6 S	4 6 S	4 6 S	5 8 S	7 11 SSW	7 11 SSW	8 12 SSW	8 13 SSW	9 13 SSW	9 13 S	9 14 S	10 15 S	10 15 S	10 16 S	9 14 S	8 12 S	7 11 S	7 11 S	6 10 S	6 9 S
Kinder 1	7 10 SSW	6 9 SSW	6 9 S	7 10 S	6 11 S	6 13 S	5 12 S	5 11 S	4 10 S	4 11 S	3 10 S	4 12 S	3 11 S	2 10 S	2 10 S	4 6 S	4 6 S	4 6 S	4 6 S	5 8 S	7 10 SSW	7 11 SSW	8 12 SSW	8 13 SSW	9 13 SSW	9 13 S	9 14 S	10 15 S	10 15 S	10 16 S	9 14 S	8 12 S	7 11 S	7 11 S	6 10 S	6 9 S
Greens Bayou	7 10 SSW	6 9 S	6 9 S	7 10 S	6 11 SSE	6 14 SSE	5 13 S	5 11 S	4 10 S	4 11 S	3 10 S	4 12 S	3 11 S	2 10 S	2 10 SSE	4 6 S	4 6 S	4 6 S	4 6 S	5 8 S	7 10 SSW	7 11 SSW	8 11 SSW	9 12 S	9 13 SSW	9 13 S	9 14 S	10 15 S	10 15 S	10 15 S	9 13 S	8 12 S	7 11 S	7 10 S	6 10 S	6 9 S
Shell Crude	7 10 S	6 9 SSE	7 10 SSE	7 11 S	7 12 SSE	6 14 SSE	6 12 S	5 10 S	4 10 S	4 11 S	3 11 S	4 12 S	3 11 S	2 10 S	2 10 S	4 6 S	4 6 S	4 6 S	4 6 S	5 8 S	7 10 SSW	7 11 SSW	8 11 SSW	9 13 S	9 13 S	9 14 S	10 14 S	10 15 S	10 15 S	10 15 S	9 13 S	8 12 S	7 10 S	7 10 S	6 9 S	6 9 S
Lynchburg Ferries	7 10 S	7 9 SSE	8 11 SSE	8 12 SSE	7 13 SSE	6 14 SSE	5 12 S	4 10 S	4 10 S	4 11 S	3 11 S	4 12 S	3 11 S	9 S	2 9 S	4 6 S	4 6 S	4 6 S	4 6 S	5 8 S	7 10 SSW	8 11 SSW	8 11 SSW	9 12 S	9 13 S	10 14 S	10 14 S	11 15 S	11 16 S	11 15 S	9 13 S	8 12 S	8 11 S	7 10 S	7 10 S	7 9 S
Exxon 3	7 10 SSE	8 11 SE	8 12 SSE	8 12 SSE	7 13 SSE	6 13 SSE	6 11 S	4 10 S	4 10 S	4 11 S	4 10 S	4 12 S	4 11 S	3 10 SSW	3 10 S	4 6 S	4 6 S	5 7 S	5 7 S	6 8 S	7 10 S	8 11 SSW	8 11 SSW	9 13 S	10 14 S	10 14 S	11 15 S	12 16 S	12 16 S	11 16 S	10 13 S	9 12 S	8 11 S	8 10 S	7 10 S	7 10 S
Morgans Point	6 9 SE	8 12 SE	9 13 SE	8 13 SSE	7 13 SSE	7 13 SSE	7 12 S	6 11 S	5 11 S	6 11 S	5 10 S	6 12 S	6 12 S	4 10 SSW	10 SSW	5 7 SSW	5 7 S	5 7 S	6 8 S	6 9 S	8 10 S	8 11 S	9 12 S	10 13 S	10 14 S	11 15 S	12 16 S	13 17 S	13 17 S	12 16 S	11 13 S	10 12 S	9 11 S	9 11 S	8 11 S	8 10 S
75/76	5 10 ESE	9 12 SE	9 12 SE	9 13 SSE	13 SSE	9 12 SSE	8 12 S	7 12 S	7 12 S	7 12 S	6 11 S	7 13 S	8 13 S	6 11 SSW	11 SSW	6 7 SSW	7 7 S	7 8 S	7 8 S	8 9 S	9 11 S	9 12 S	9 12 S	10 14 S	11 15 S	13 16 S	14 17 S	15 17 S	15 17 S	13 15 S	12 13 S	11 12 S	10 12 S	10 11 S	10 11 S	10 11 S
63/64	6 11 SE	9 11 SE	12 SSE	12 SSE	12 SSE	8 11 SSE	7 10 S	7 11 S	7 12 S	7 11 S	6 11 S	7 12 S	7 13 S	5 11 SSW	11 SSW	6 7 SSW	7 7 8	7 8 S	8 8 S	8 9 S	9 11 S	9 12 S	9 12 S	10 14 S	11 15 S	13 16 S	13 17 S	14 16 S	14 16 S	13 14 S	11 13 S	10 12 S	10 11 S	10 11 S	10 11 S	10 11 S
51/52	8 11 SSE	10 SSE	11 SSE	7 11 SSE	7 10 SSE	8 10 SSE	6 9 SSE	6 10 S	6 11 S	6 11 S	6 11 S	6 11 S	7 13 S	5 11 SSW	11 SSW	6 SSW	6 7 S	7 8 S	7 8 S	8 9 S	9 11 S	9 12 S	10 13 S	11 14 S	11 15 S	12 15 S	12 16 S	13 15 S	13 15 S	12 13 S	10 12 S	9 11 S	9 11 S	9 11 S	10 11 S	10 11 S
37/38	8 10 SSE	10 SSE	10 S	10 S	9 S	9 SSE	9 SSE	10 S	11 S	11 S	12 S	6 11 S	13 S	5 12 S	11 S	7 SSW	6 7 S	6 7 S	8 S	10 S	9 11 S	10 12 S	10 13 S	10 14 S	11 14 S	12 14 S	12 15 S	12 14 S	12 14 S	11 12 S	10 11 S	10 S	10 S	10 S	9 11 S	10 11 S
25/26	7 9 SSE	9 S	9 S	10 S	9 S	8 SSE	5 10 SSE	10 S	12 S	12 S	14 S	13 S	15 S	13 S	12 S	7 SSW	7 SSW	8 S	9 S	10 S	11 S	12 S	10 13 S	10 13 S	10 14 S	11 14 S	11 14 S	10 14 S	10 13 S	12 S	9 11 S	8 10 S	10 S	10 S	8 11 S	9 11 S
11/12	9 S	9 S	9 S	9 S	3 8 S	8 SSE	5 10 S	6 11 S	7 13 S	7 13 S	7 15 S	7 15 S	8 16 S	7 15 SSW	7 14 SSW	6 8 SSW	7 8 SSW	8 S	9 S	8 10 S	9 11 S	9 12 S	10 13 S	10 13 S	10 13 S	10 13 S	10 13 S	10 13 S	10 13 S	9 12 S	9 11 S	8 11 S	8 11 S	8 11 S	9 11 S	9 11 S
1 & 2 Bravo	6 10 SSE	10 S	9 S	9 S	3 7 S	5 8 S	6 10 S	7 11 S	8 12 S	9 14 S	10 15 S	10 16 S	11 17 SSW	10 17 SSW	9 15 SSW	9 10 SSW	10 S	9 10 S	9 10 S	9 11 S	10 12 S	10 12 S	10 13 S	10 13 S	9 13 S	9 13 S	10 13 S	10 13 S	11 13 S	11 12 S	11 12 S	10 11 S	10 11 S	11 12 S	11 12 S	12 13 S

NOTE: This is automated data that may/may not agree with the official BAM thinking that's found on the daily slides.

This data should be used as a guide only

Houston Pilots: Mon. 11/6/2023





Forecast Discussion

Precip: Favoring dry conditions for the rest of the day.

Wind: Winds will be out of the S/SSE. N of Morgan's

Point: 4-9 kts for the remainder of the day. S of

Morgan's Point: Winds will remain at 6-11 kts the rest

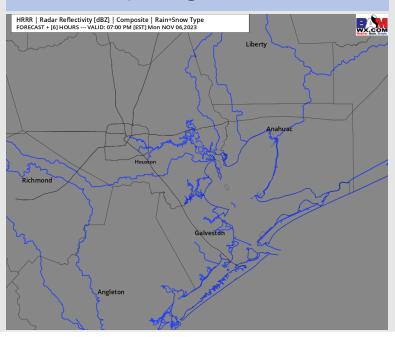
of the day.

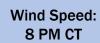
Low Temps: N of Morgan's Point: Upper 60s F. S of

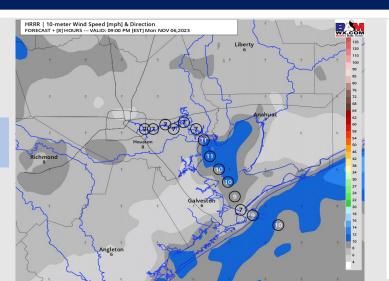
Morgan's Point: Low 70s F.

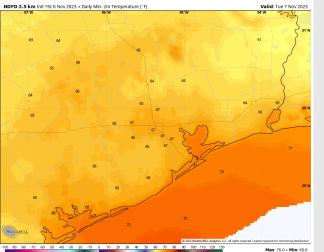
Visibility: No visibility concerns the rest of the day today.

Precip Image: 12 PM CT









Low Temps TUE AM

Houston Pilots: Tue. 11/7/2023





Forecast Discussion

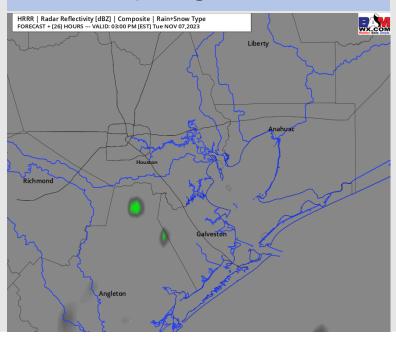
Precip: A few isolated showers (10-20%) will be possible from 11 AM - 5 PM in the late morning/afternoon. Outside of this window, favoring more dry time that not Tuesday.

Wind: Winds will be out of the S/SSW Tuesday. N of Morgan's Point: 4-9 kts through 9 AM before an increase to 7 - 12 kts. S of Morgan's Point: 5-10 kts through the AM hours with a slight increase to 7-12 kts after 12 PM. Wind gusts of 15-20 kts will be possible between 1-6 PM CT

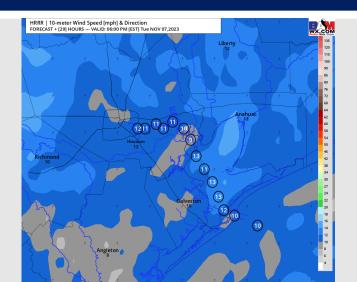
High Temps:. N of Morgan's Point: Mid 80's F. S of Morgan's Point: Mid-Upper 70s F.

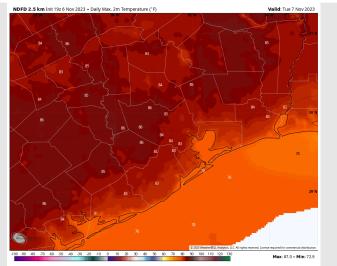
Visibility: While fog is not favored currently for TUE AM, a low end chance of patchy fog N of Morgan's Point between 4-8 AM CT TUE will be possible.

Precip Image: 2 PM CT



Wind Speed: 5 PM CT





High Temps Tuesday

Houston Pilots: Wed. 11/8/2023





Forecast Discussion

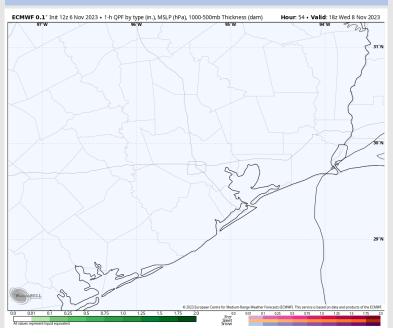
Precip: Favoring dry conditions for Wednesday.

Wind: Winds will be out of the S/SW throughout the day. N of Morgan's Point: 3-8 kts throughout the AM with an increase to 5-10 kts during the PM hours. S of Morgan's Point: 7-12 kts throughout the day on Wednesday.

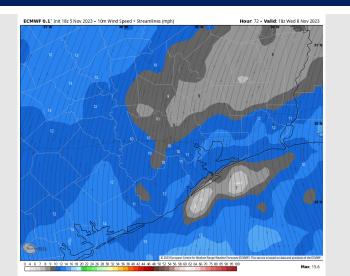
High Temps: N of Morgan's Point: Low 80's F. S of Morgan's Point: Mid 70s F.

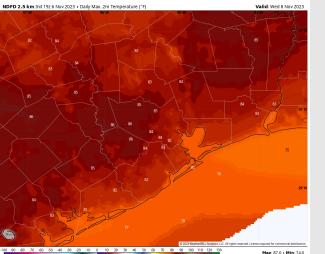
Visibility: No fog expected Wednesday AM.

Precip Image: 12 PM CT



Wind Speed 12 PM CT





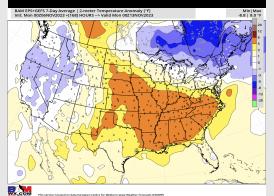
High Temps Wednesday

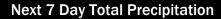
Houston Pilots: 11/6/23

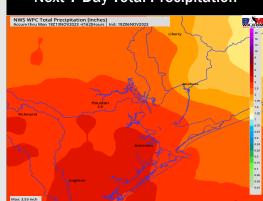




Next 7 Day Temperature Departure



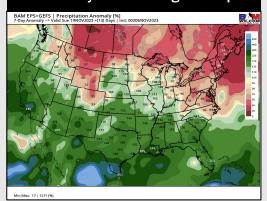




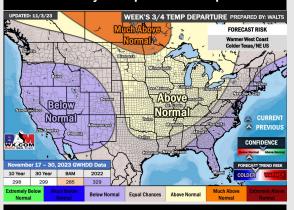
8-14 Day Temperature Departure



8-14 Day % of Average Precip.



15-30 Day Temperature Departure



15-30 Day % of Average Precip.



- High pressure settles in the HOU area keeping drier conditions over the next few days. Better rain chances expected to return Thursday with a cold front on Friday. Warmer temperatures returning into the weekend, putting week 1 temps above normal.
- Much above normal rainfall and slightly above normal temperatures are expected into the week 2 timeframe.
- Seasonal temperatures and above normal chances for precipitation are favored in the weeks ³/₄ timeframe.