



Updated: 5:15 PM CT Sunday, January 17, 2021

➤ As always, please do not hesitate to reach out to us with any forecast questions via the chat option on the Weather Porthole or our on call number, (317)-560-8122 press 1 for forecast questions.





Visibility Report

Sunday, January 17, 2021

HOURLY VISIBILITY BREAKDOWN (in miles)

Time	Sun 4am	Sun 5am	Sun 6am	Sun 7am	Sun 8am	Sun 9am	Sun 10am	Sun 11am	Sun 12pm	Sun 1pm	Sun 2pm	Sun 3pm	Sun 4pm	Sun 5pm	Sun 6pm	Sun 7pm	Sun 8pm	Sun 9pm	Sun 10pm	Sun 11pm	Mon 12am	Mon 1am	Mon 2am	Mon 3am	Mon 4am	Mon 5am	Mon 6am	Mon 7am	Mon 8am	Mon 9am	Mon 10am	Mon 11am	Mon 12pm	Mon 1pm	Mon 2pm	Mon 3pm
Houston Pilots A - 1 & 2 Bravo	10.00	10.00	10.00	10.00	10.00	10.00	10.00	10.00	10.00	10.00	10.00	10.00	10.00	10.00	10.00	10.00	10.00	10.00	10.00	10.00	10.00	10.00	10.00	10.00	10.00	10.00	10.00	10.00	10.00	10.00	10.00	10.00	10.00	10.00	10.00	10.00
Houston Pilots B - 11/12	10.00	10.00	10.00	10.00	10.00	10.00	10.00	10.00	10.00	10.00	10.00	10.00	10.00	10.00	10.00	10.00	10.00	10.00	10.00	10.00	10.00	10.00	10.00	10.00	10.00	10.00	10.00	10.00	10.00	10.00	10.00	10.00	10.00	10.00	10.00	10.00
Houston Pilots C - 25/26	10.00	10.00	10.00	10.00	10.00	10.00	10.00	10.00	10.00	10.00	10.00	10.00	10.00	10.00	10.00	10.00	10.00	10.00	10.00	10.00	10.00	10.00	10.00	10.00	10.00	10.00	10.00	10.00	10.00	10.00	10.00	10.00	10.00	10.00	10.00	10.00
Houston Pilots D - 37/38	10.00	10.00	10.00	10.00	10.00	10.00	10.00	10.00	10.00	10.00	10.00	10.00	10.00	10.00	10.00	10.00	10.00	10.00	10.00	10.00	10.00	10.00	10.00	8.99	10.00	10.00	8.99	8.99	8.99	10.00	10.00	10.00	10.00	10.00	10.00	10.00
Houston Pilots E - 51/52	10.00	10.00	10.00	10.00	10.00	10.00	10.00	10.00	10.00	10.00	10.00	10.00	10.00	10.00	10.00	10.00	10.00	10.00	10.00	10.00	10.00	10.00	10.00	8.99	8.99	8.99	8.99	8.99	8.99	10.00	10.00	10.00	10.00	10.00	10.00	10.00
Houston Pilots F - 63/64	10.00	10.00	10.00	10.00	10.00	10.00	10.00	10.00	10.00	10.00	10.00	10.00	10.00	10.00	10.00	10.00	10.00	10.00	10.00	10.00	10.00	10.00	10.00	10.00	10.00	10.00	8.99	8.99	8.99	10.00	10.00	10.00	10.00	10.00	10.00	10.00
Houston Pilots G - 75/76	10.00	10.00	10.00	10.00	10.00	10.00	10.00	10.00	10.00	10.00	10.00	10.00	10.00	10.00	10.00	10.00	10.00	10.00	10.00	10.00	10.00	10.00	10.00	10.00	10.00	10.00	8.99	8.99	8.99	10.00	10.00	10.00	10.00	10.00	10.00	10.00
Houston Pilots H - Morgans Point	10.00	10.00	10.00	10.00	10.00	10.00	10.00	10.00	10.00	10.00	10.00	10.00	10.00	10.00	10.00	10.00	10.00	10.00	10.00	10.00	10.00	10.00	10.00	10.00	10.00	10.00	9.64	9.86	8.06	10.00	10.00	10.00	10.00	10.00	10.00	10.00
Houston Pilots I - Exxon 3	10.00	10.00	10.00	10.00	10.00	10.00	10.00	10.00	10.00	10.00	10.00	10.00	10.00	10.00	10.00	10.00	10.00	10.00	10.00	10.00	10.00	10.00	10.00	10.00	10.00	10.00	9.98	10.00	7.84	10.00	10.00	10.00	10.00	10.00	10.00	10.00
Houston Pilots J - Lynchburg Ferries	10.00	10.00	10.00	10.00	10.00	10.00	10.00	10.00	10.00	10.00	10.00	10.00	10.00	10.00	10.00	10.00	10.00	10.00	10.00	10.00	10.00	10.00	10.00	10.00	10.00	10.00	10.00	10.00	8.22	10.00	10.00	10.00	10.00	10.00	10.00	10.00
Houston Pilots K - Shell Crude	10.00	10.00	10.00	10.00	10.00	10.00	10.00	10.00	10.00	10.00	10.00	10.00	10.00	10.00	10.00	10.00	10.00	10.00	10.00	10.00	10.00	10.00	10.00	10.00	10.00	10.00	10.00	10.00	7.95	10.00	10.00	10.00	10.00	10.00	10.00	10.00
Houston Pilots L - Greens Bayou	10.00	10.00	10.00	10.00	10.00	10.00	10.00	10.00	10.00	10.00	10.00	10.00	10.00	10.00	10.00	10.00	10.00	10.00	10.00	10.00	10.00	10.00	10.00	10.00	10.00	10.00	10.00	10.00	7.95	10.00	10.00	10.00	10.00	10.00	10.00	10.00
Houston Pilots M - Kinder 1	10.00	10.00	10.00	10.00	10.00	10.00	10.00	10.00	10.00	10.00	10.00	10.00	10.00	10.00	10.00	10.00	10.00	10.00	10.00	10.00	10.00	10.00	10.00	10.00	10.00	10.00	10.00	10.00	8.99	10.00	10.00	10.00	10.00	10.00	10.00	10.00
Houston Pilots N - 610 Bridge	10.00	10.00	10.00	10.00	10.00	10.00	10.00	10.00	10.00	10.00	10.00	10.00	10.00	10.00	10.00	10.00	10.00	10.00	10.00	10.00	10.00	10.00	10.00	10.00	10.00	10.00	10.00	10.00	8.99	10.00	10.00	10.00	10.00	10.00	10.00	10.00

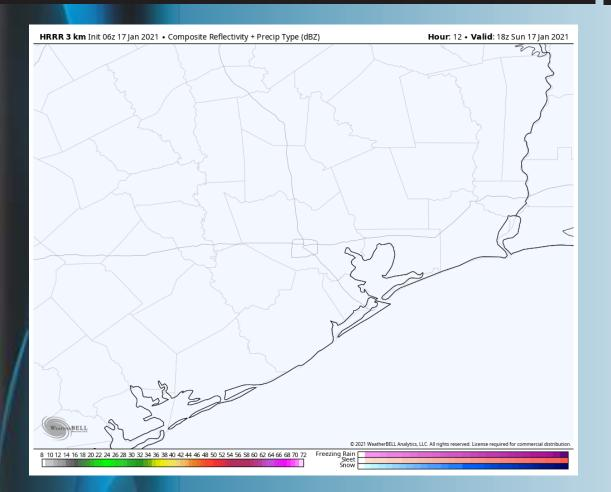




Short-Term Forecast Discussion

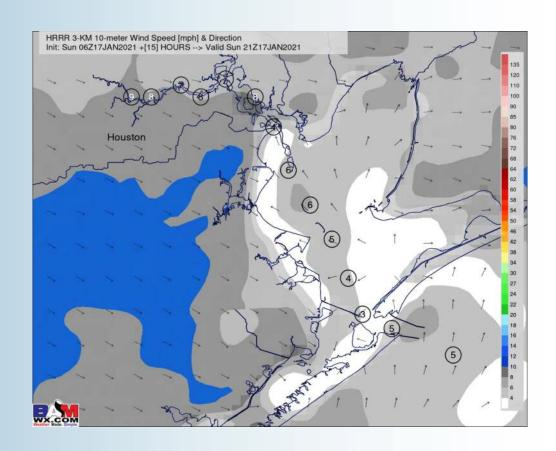
- Today will be a dry day.
- ➤ Winds will be calm with a general NW/W direction. Sustained winds will be 3-8 MPH with gusts of ~10 MPH. Winds will shift SW/W around the 3-5 PM timeframe. ~10PM winds will shift NW then to NE by midnight.
- High Temperatures on Sunday will be in the mid 60s inland and upper 50s for the boarding station.
 - No fog is anticipated for Sunday

Simulated Radar Snapshot (12 PM CT)

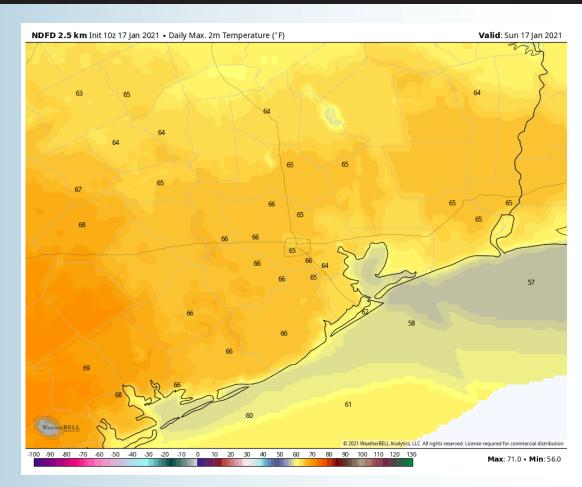


Sunday, January 17th, 2021

Sustained Winds (3 PM CT)



High Temperatures Today



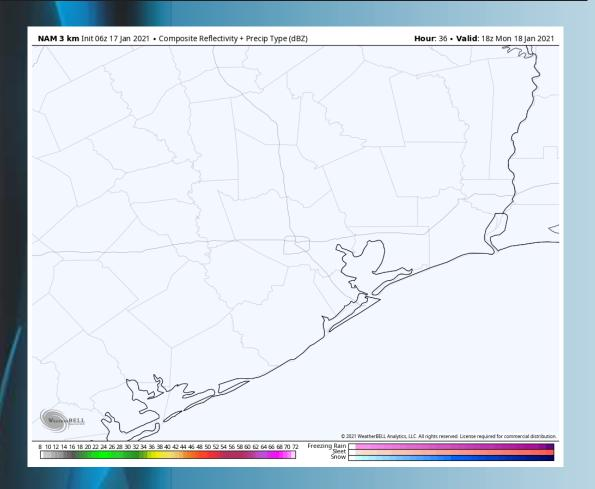




Short-Term Forecast Discussion

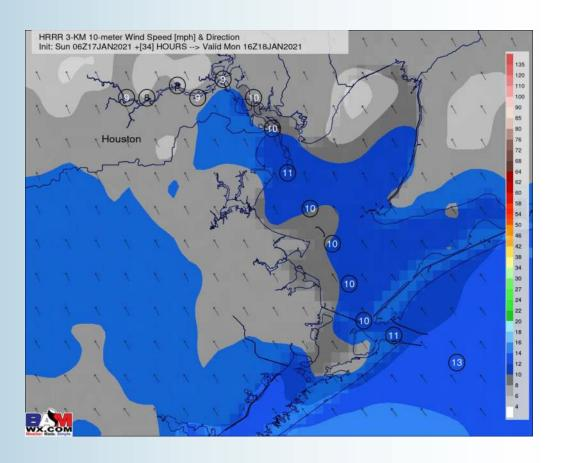
- Monday looks to be a dry day
- ➤ Sustained winds are at 5-10 MPH from the NE for all stations. Around 5-7 AM winds will shift out of the SE. Around 10 AM -12 PM we will see wind increases to 10-15 MPH for all stations. 5-6 PM winds north of Morgan's Point will drop to 5-10 MPH. Wind gusts will be 10-20 MPH for the day.
 - Temperatures for Monday will be in the mid 60s.
 - No fog is expected for Monday.

Simulated Radar Snapshot (12 PM CT)

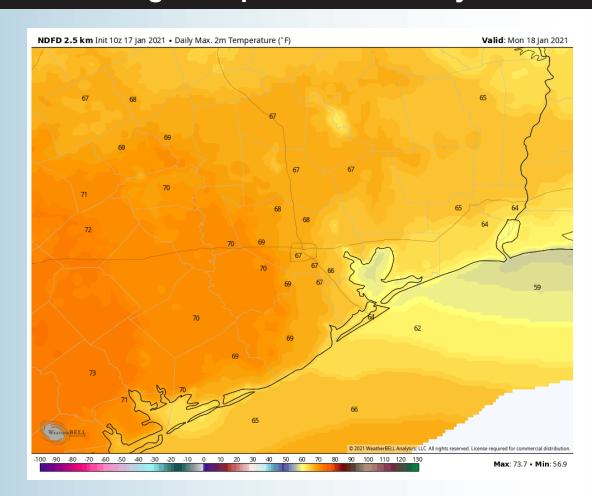


Monday, January 18th, 2021

Sustained Winds (10 AM CT)



High Temperatures Monday





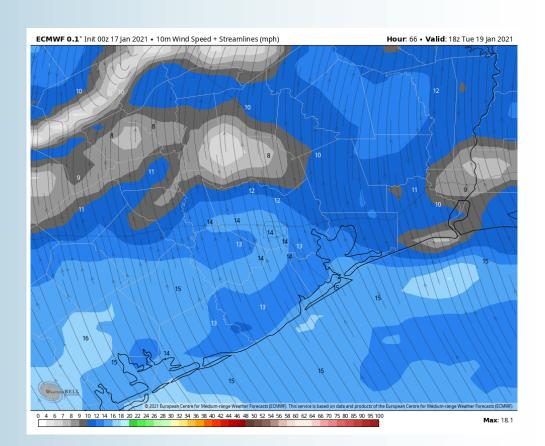


Short-Term Forecast Discussion

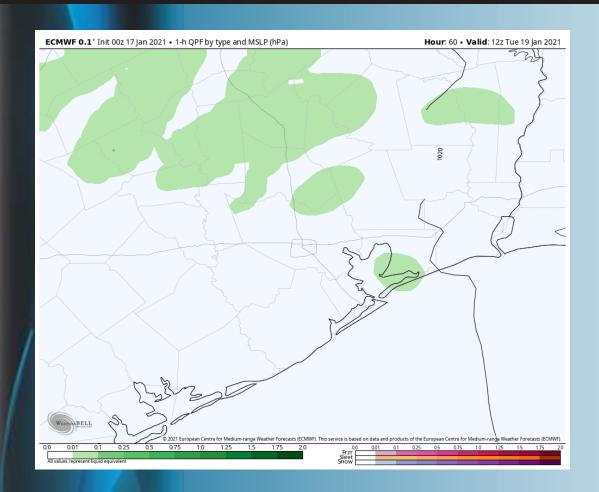
- > Sunday could have a few isolated light showers from early morning to noon.
- ➤ Winds will be out of the SE at 10-15 MPH south of Morgan's point with winds 5-10 MPH to the north. ~10-11 AM winds will increase to 10-15 MPH for all stations. Around 5-7 PM winds will drop to 3-8 MPH. Gust will be 15-20 MPH until ~5-7 PM
- High temperatures will be low 70s inland and mid 60s for the boarding station.
 - Fog is not anticipated for Sunday

Tuesday, January 19th, 2021

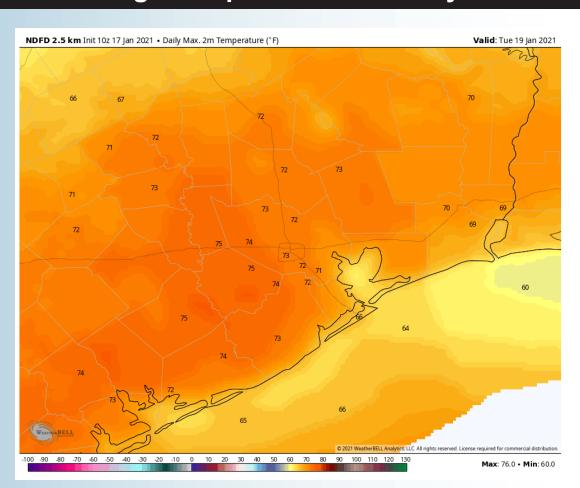
Sustained Winds (12 PM CT)



Simulated Radar Snapshot (6 AM CT)



High Temperatures Tuesday





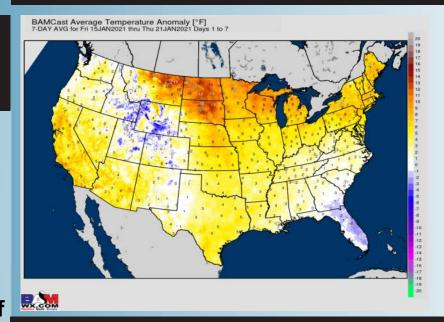


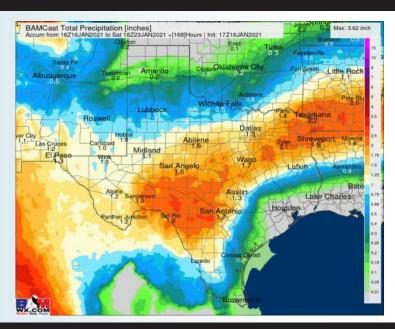
Sunday, January 17, 2021

Week 1 Forecast

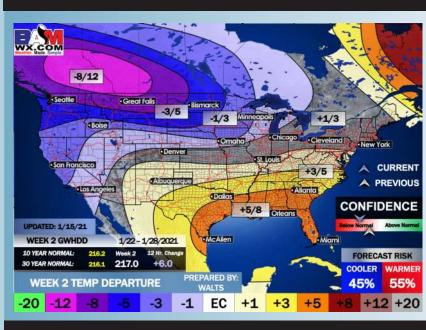
Long-Range Forecast Discussion

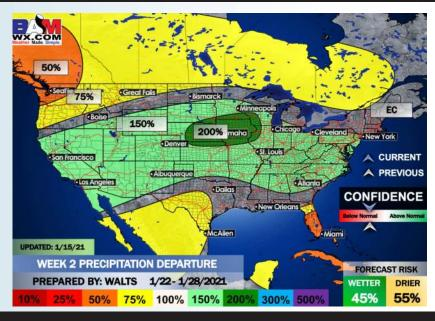
- Above normal temperatures in the wake of last weekend's low pressure system are anticipated for most of the week. Mostly dry conditions are anticipated this week with chances near the WED-THUR timeframe.
- Our latest favored week 2 guidance features the Houston area at above normal temps and about normal precipitation.
 - Our latest weeks 3/4
 outlooks feature the
 Houston area with above
 normal temperatures and
 slightly below normal
 precipitation.





Week 2 Forecast





Weeks 3/4 Forecast

