



# Updated: 1:30 PM CT Saturday, January 16, 2021

As always, please do not hesitate to reach out to us with any forecast questions via the chat option on the Weather Porthole or our on call number, (317)-560-8122 press 1 for forecast questions.





**Visibility Report** 

# Saturday, January 16, 2021

# HOURLY VISIBILITY BREAKDOWN (in miles)

Time	01-16- 2021 Sat 12pm	01-16- 2021 Sat 1pm	2021 Sat	01-16- 2021 Sat 3pm	01-16- 2021 Sat 4pm	01-16- 2021 Sat 5pm	2021 Sat	01-16- 2021 Sat 7pm	01-16- 2021 Sat 8pm	01-16- 2021 Sat 9pm	01-16- 2021 Sat 10pm	01-16- 2021 Sat 11pm	01-17- 2021 Sun 12am	01-17- 2021 Sun 1am	01-17- 2021 Sun 2am	01-17- 2021 Sun 3am	01-17- 2021 Sun 4am	01-17- 2021 Sun 5am	01-17- 2021 Sun 6am	01-17- 2021 Sun 7am	01-17- 2021 Sun 8am	01-17- 2021 Sun 9am	01-17- 2021 Sun 10am	01-17- 2021 Sun 11am	01-17- 2021 Sun 12pm	01-17- 2021 Sun 1pm	01-17- 2021 Sun 2pm	01-17- 2021 Sun 3pm	01-17- 2021 Sun 4pm	01-17- 2021 Sun 5pm	01-17- 2021 Sun 6pm	01-17- 2021 Sun 7pm		2021 Sun	Sun	01-17- 2021 Sun 11pm
Houston Pilots A - 1 & 2 Bravo	10.00	10.00	10.00	10.00	10.00	10.00	8.99	10.00	9.28	8.99	8.05	10.00	10.00	10.00	10.00	10.00	10.00	10.00	10.00	10.00	10.00	10.00	10.00	10.00	10.00	10.00	10.00	10.00	10.00	10.00	10.00	10.00	10.00	10.00	10.00 <sup>2</sup>	10.00
Houston Pilots B - 11/12	9.44	10.00	10.00	10.00	10.00	9.23	8.99	10.00	9.23	8.72	8.18	9.81	9.81	10.00	10.00	10.00	10.00	10.00	10.00	10.00	10.00	10.00	10.00	10.00	10.00	10.00	10.00	10.00	10.00	10.00	10.00	10.00	10.00	10.00	10.00 <sup>2</sup>	10.00
Houston Pilots C - 25/26	10.00	10.00	10.00	10.00	10.00	8.99	8.99	10.00	8.99	8.99	7.95	10.00	10.00	9.90	10.00	6.92	10.00	10.00	10.00	10.00	10.00	10.00	10.00	10.00	10.00	10.00	10.00	10.00	10.00	10.00	10.00	10.00	10.00	10.00	10.00 <sup>2</sup>	10.00
Houston Pilots D - 37/38	10.00	10.00	10.00	10.00	10.00	10.00	10.00	10.00	10.00	10.00	10.00	10.00	10.00	10.00	10.00	7.37	8.99	8.99	8.99	10.00	10.00	10.00	10.00	10.00	10.00	10.00	10.00	10.00	10.00	10.00	10.00	10.00	10.00	10.00	10.00	10.00
Houston Pilots E - 51/52	10.00	10.00	10.00	10.00	10.00	10.00	10.00	10.00	10.00	10.00	10.00	10.00	10.00	10.00	10.00	10.00	8.99	8.03	8.55	10.00	10.00	10.00	10.00	10.00	10.00	10.00	10.00	10.00	10.00	10.00	10.00	10.00	10.00	10.00	10.00 <sup>2</sup>	10.00
Houston Pilots F - 63/64	10.00	10.00	10.00	10.00	10.00	10.00	10.00	10.00	10.00	10.00	10.00	10.00	10.00	10.00	10.00	10.00	8.99	8.03	8.03	8.99	10.00	10.00	10.00	10.00	10.00	10.00	10.00	10.00	10.00	10.00	10.00	10.00	10.00	10.00	10.00 <sup>2</sup>	10.00
Houston Pilots G - 75/76	10.00	10.00	10.00	10.00	10.00	10.00	10.00	10.00	10.00	10.00	10.00	10.00	10.00	10.00	10.00	10.00	8.99	8.91	8.91	10.00	10.00	10.00	10.00	10.00	10.00	10.00	10.00	10.00	10.00	10.00	10.00	10.00	10.00	10.00	10.00 <sup>2</sup>	10.00
Houston Pilots H - Morgans Point	10.00	10.00	10.00	10.00	10.00	10.00	10.00	10.00	10.00	10.00	10.00	7.95	7.95	7.14	9.23	10.00	10.00	10.00	10.00	10.00	10.00	10.00	10.00	10.00	10.00	10.00	10.00	10.00	10.00	10.00	10.00	10.00	10.00	10.00	10.00 <sup>2</sup>	10.00
Houston Pilots I - Exxon 3	10.00	10.00	10.00	10.00	10.00	10.00	10.00	10.00	10.00	10.00	10.00	8.88	7.95	7.95	10.00	10.00	10.00	10.00	10.00	10.00	10.00	10.00	10.00	10.00	10.00	10.00	10.00	10.00	10.00	10.00	10.00	10.00	10.00	10.00	10.00 <sup>2</sup>	10.00
Houston Pilots J - Lynchburg Ferries	10.00	10.00	10.00	10.00	10.00	10.00	10.00	10.00	10.00	10.00	10.00	9.69	8.61	7.95	9.69	10.00	10.00	10.00	10.00	10.00	10.00	10.00	10.00	10.00	10.00	10.00	10.00	10.00	10.00	10.00	10.00	10.00	10.00	10.00	10.00 <sup>2</sup>	10.00
Houston Pilots K - Shell Crude	10.00	10.00	10.00	10.00	10.00	10.00	10.00	10.00	10.00	10.00	10.00	8.99	7.95	7.56	8.99	10.00	9.68	10.00	10.00	10.00	10.00	10.00	10.00	10.00	10.00	10.00	10.00	10.00	10.00	10.00	10.00	10.00	10.00	10.00	10.00 <sup>2</sup>	10.00
Houston Pilots L - Greens Bayou	10.00	10.00	10.00	10.00	10.00	10.00	10.00	10.00	10.00	10.00	10.00	8.99	7.95	7.56	8.99	10.00	9.68	10.00	10.00	10.00	10.00	10.00	10.00	10.00	10.00	10.00	10.00	10.00	10.00	10.00	10.00	10.00	10.00	10.00	10.00 <sup>2</sup>	10.00
Houston Pilots M - Kinder 1	10.00	10.00	10.00	10.00	9.95	10.00	10.00	10.00	10.00	10.00	10.00	8.99	7.95	7.56	8.99	10.00	9.60	10.00	10.00	10.00	10.00	10.00	10.00	10.00	10.00	10.00	10.00	10.00	10.00	10.00	10.00	10.00	10.00	10.00	10.00 <sup>2</sup>	10.00
Houston Pilots N - 610 Bridge	10.00	10.00	10.00	10.00	9.04	10.00	10.00	10.00	10.00	10.00	8.99	8.55	7.95	6.92	8.99	10.00	8.99	10.00	10.00	8.99	10.00	10.00	10.00	10.00	10.00	10.00	10.00	10.00	10.00	10.00	10.00	10.00	10.00	10.00	10.00 <sup>2</sup>	10.00





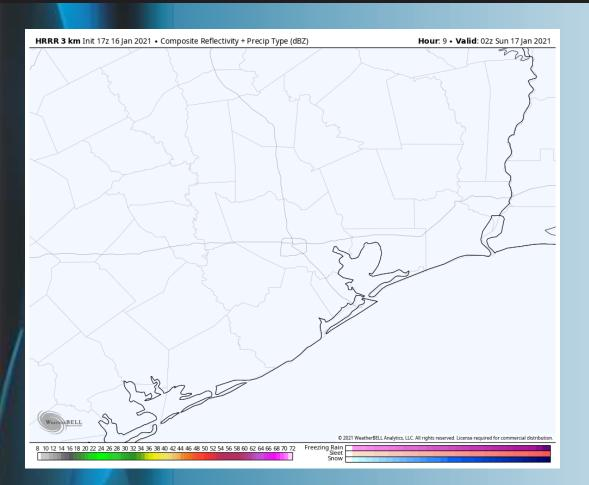
Short-Term Forecast DiscussionToday will continue to be dry.

Winds will be out of the NW 5-10 MPH. Wind gusts will be 15-25 MPH until about 3-4 PM timeframe. Winds south of Morgan's Point will flip SW around 3-4 and flip back NW around 11PM-12AM tonight

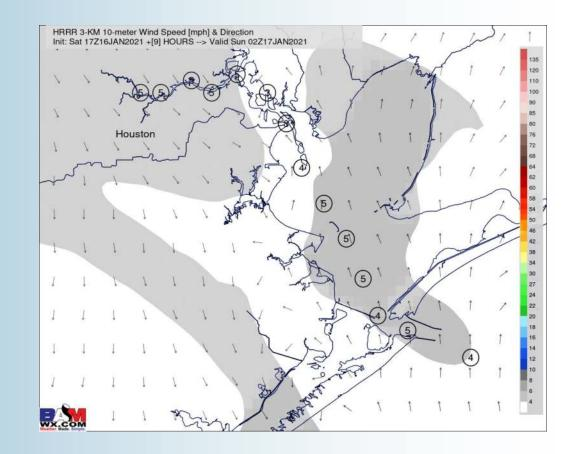
Lows tonight will be in the low 40s inland and upper 40s for the boarding station.

Fog is not anticipated

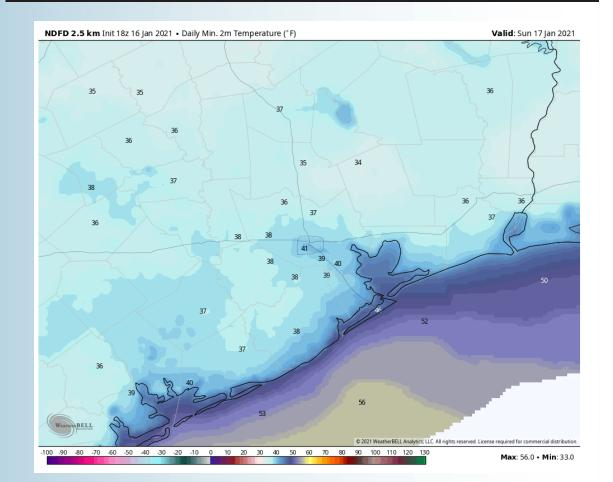
# Simulated Radar Snapshot (8 PM CT)



# Sustained Winds (8 PM CT)



# Low Temperatures Tonight



Sustained Winds (4 PM CT)





Short-Term Forecast Discussion

Sunday will be a dry day.

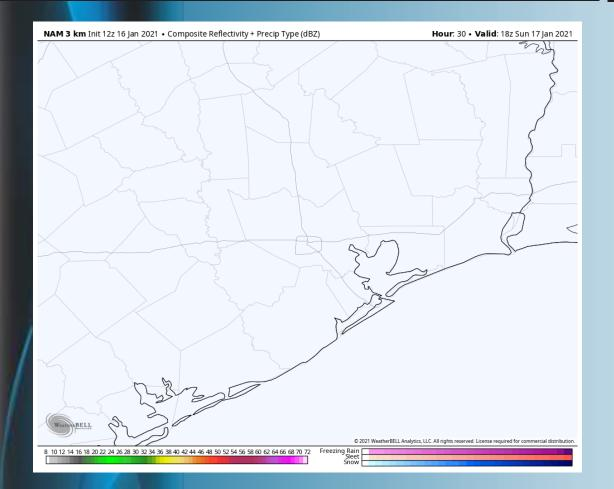
Winds will be calm with a general NW/W direction. Sustained winds will be 3-8 MPH with gusts of ~10 MPH. Winds will shift SW/W around the 3-5 PM timeframe.

High Temperatures on Sunday will be in the mid 60s inland and upper 50s for the boarding station.

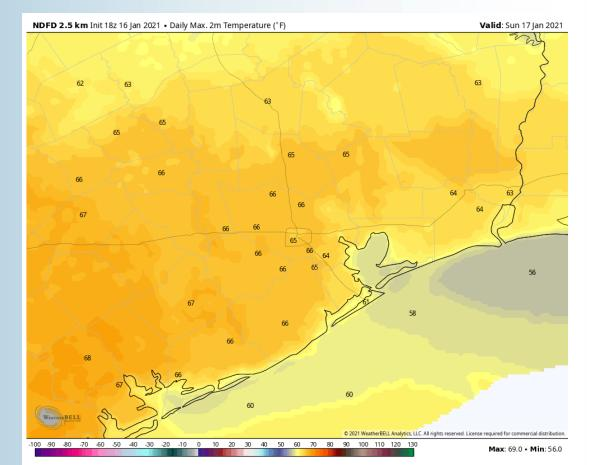
# No fog is anticipated for Sunday

# Rer 31 v Brit. 22 to 17 an 221 + 10m Wind Speed + Streamlines (mp)

Simulated Radar Snapshot (12 PM CT)



# **High Temperatures Sunday**





Sustained Winds (4 PM CT)



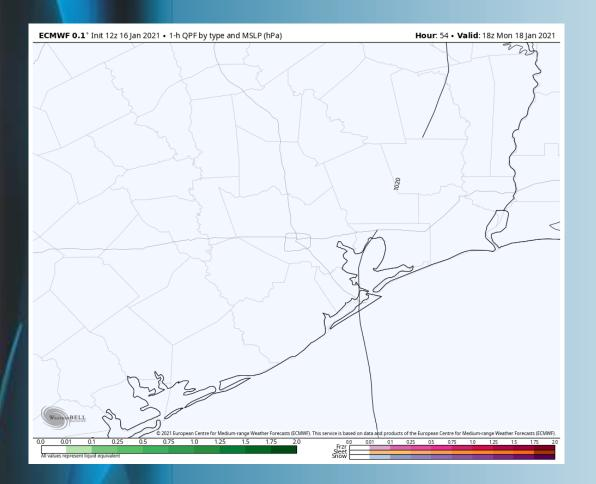
# Weather. Made. Simple.

# **Short-Term Forecast Discussion**

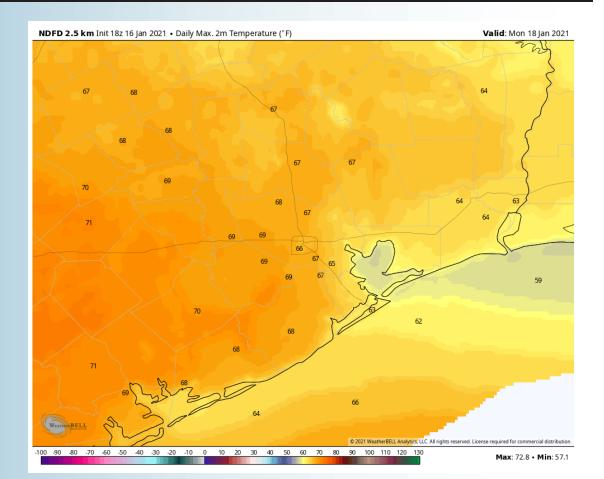
- Monday looks to be a dry day
- Sustained winds are at 3-8 MPH from the SW for all stations. Around 5-7 AM winds will shift out of the SE. Around 10 AM -12 PM we will see wind increases to 10-15 MPH for all stations. 5-7 PM winds north of Morgan's Point will drop to 5-10 MPH. Wind gusts will be 10-20 MPH for the day.
- Temperatures for Monday will be in the mid 60s.
  - > No fog is expected for Monday.

# 

# Simulated Radar Snapshot (12 PM CT)



# **High Temperatures Monday**



# Saturday, January 16, 2021





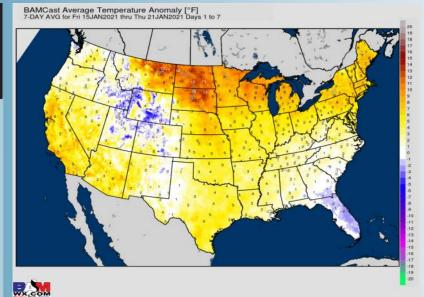
ather, Made, Simpl

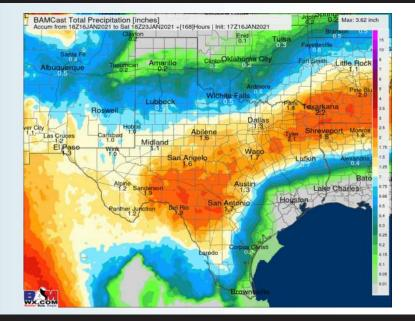
**Houston Pilots** 

Above normal temperatures in the wake of last weekend's low pressure system are anticipated for most of the week. Mostly dry conditions are anticipated this week with chances near the WED-THUR timeframe.

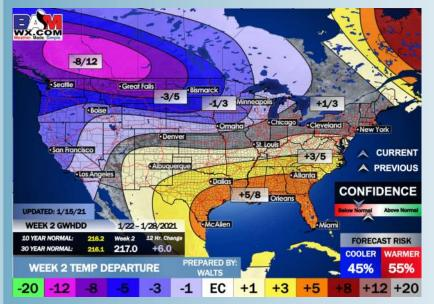
Our latest favored week 2 guidance features the Houston area at above normal temps and about normal precipitation.

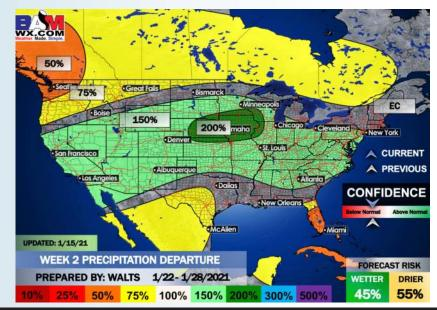
> Our latest weeks <sup>3</sup>/<sub>4</sub> outlooks feature the Houston area with above normal temperatures and slightly below normal precipitation.





Week 2 Forecast





### - X M/BN AN CURRENT REVIOUS M/AN Dallas CONFIDENCE PDATED: 1/15/21 WEEK 3/4 GWHDD 1/29-2/11/2021 McAllen PREPARED BY: FORECAST RISK WEEK'S 3/4 TEMP OUTLOOK COOLER WARM E/BN M/BN BN EC AN M/AN E/AN 55% 45%

## Weeks 3/4 Forecast

